कंद्रीय विद्युत प्राधिकरण

(जल विद्युत विंग)



निर्माणाधीन जल विद्युत परियोजनाओं की प्रगति

(विद्युत अधिनियम, 2003 के तहत सीईए के दायित्व की पूर्ति में)

त्रैमासिक समीक्षा संख्या. 95 QUARTERLY REVIEW No. 95

अक्टूबर ~ दिसंबर, 2018

जल विद्युत् परियोजना प्रभोधन प्रभाग नई दिल्ली जनवरी ~ 2019

INDEX

Chapter	Contents	Page No.
	Preface	1-2
	Executive Summary	3-4
1.	Milestones achieved during the quarter October ~ December, 2018.	5
2.	Plan wise hydro capacity targets/ achievements from 4 th plan onwards.	6
2.1	Year/Plan wise hydro capacity in the country.	7-8
2.2a	Hydro Capacity addition during 2012-13	9
2.2b	Hydro Capacity addition during 2013-14	10
2.2c	Hydro Capacity addition during 2014-15	11
2.2d	Hydro Capacity addition during 2015-16	12
2.2e	Hydro Capacity addition during 2016-17	13
2.2f	Hydro Capacity addition during 2017-18	14
3.	Growth of installed capacity.	15
3.1	Growth of hydro capacity.	16
4.	Trend of hydro capacity addition. (hydro and thermal mix)	17
5.	List of sanctioned, Under Execution H.E.Projects.	18
6.	Status of Sanctioned, Under Execution H.E.Projects.	19-38
7.	Financial status of Under Execution H.E.Projects	39-40
8.	Status of environment & forest clearance of sanctioned H.E.Projects.	41
9.	Status of Award of civil package for Under Execution H.E.Projects.	42
9.1	Summary of ordering status of TG sets of Under Execution H.E. Projects.	43
9.2	Status of ordering status of TG sets of Under Execution H.E.Projects.	44-45
9.3	Ordering Status of various packages of Under Execution H.E.Projects.	46-52
10.	Status of financial closure of Private Sector H.E.Projects.	53
11.	Details of Under Execution H.E.Projects having Time/Cost over-run	54-60

PREFACE

Present Review	This quarterly review which is 95 th in the series covers the period from October ~ December , 2018 . The objective of this review is to provide up to date information in respect of Hydro Electric (HE) Projects under construction/implementation in the country.
	This quarterly review has been brought out by CEA on the basis of data received from various project authorities, visit made to different HE projects and discussions held with the executing agencies and suppliers of equipments from time to time.
Milestone Achieved during Oct ~ Dec, 2018	Details of HE Projects Rolled/Commissioned during the Quarter is indicated in Chapter-1.
Sanctioned Hydro Electric Projects	A Sector wise list of Sanctioned H.E. projects Commissioned during 2017-18 & Under Execution is placed in Chapter 5.
Status of Sanctioned Hydro Electric Projects	Broad present status of HE projects commissioned during 2017-18 and Under Execution is given in Chapter 6.
Financial Status of Hydro Electric Projects	Financial status of HE projects supplied by project authorities (unaudited) is given in Chapter 7.
Status of Environment & Forest Clearances of H.E. Projects.	The status of Environmental & Forest clearance of HE projects is given in Chapters 8.
Dates of Award of First Civil Package	The date of award of First Civil Package for HE projects under execution is indicated in Chapter 9.
Ordering Status of TG set.	Details of Ordering status of TG Set for HE projects under construction is given in Chapters 9.1 and 9.2.
Details of Award of various packages	The details of Civil package, H&M works and E&M package of HE projects has been given in Chapter 9.3.
Status of Financial closure of Private Sector Hydro Electric Projects	Details of financial closure of Private Sector HE projects is given in Chapter-10.

Time & Cost Over-run of Ongoing Hydro

The Status of Time & Cost Over-run of HE projects under execution is given in Chapter 11

Projects

Exclusions

The review does not cover HE projects categorised as renewable, each with a total installed capacity of 25 MW and below, as these schemes come under the purview of Ministry of New & Renewable Energy (MNRE).

Teesta III HEP is enlisted in State Sector as Teesta Urja Ltd., w.e.f 6th August, 2015 is a State Govt. of Sikkim enterprise.

Any suggestions/feedback for further improvement in the quarterly review shall be appreciated.

The report is in fulfilment of CEA's obligation under Electricity Act, 2003.

Executive Summary

Trend of Hydro-Thermal-Nuclear Mix of Installed Capacity.

Hydro:	45399.22 MW	(16.50 %)
Thermal:	223027.34 MW	(81.04%)
Nuclear:	6,780.00 MW	(2.46%)
Total: (excluding RES)	2,75,206.56 MW	

Sector wise Hydro Capacity Under Execution: A hydro capacity of **12,178.50 MW** is under execution. Sector wise summary is given as under:-

Sector	Under Execution (MW)
Central	6715.00
State	2337.50
Private	3126.00
Total:	12,178.50

Sector wise summary for the financial year 2018-19 given as under:-

Year	Monitorable							
	Targets (MW)	Addition	Central		State		Private	
	(IVI VV)	(MW)	Tgt.	Act.	Tgt.	Act.	Tgt.	Act.
2018-19	840	140	710	110	130	30	0	0

Hydro Capacity Addition Monitorable Targets for the year 2018-19:

Hydro Capacity Addition Monitorable Targets for the year 2018-19 is 840~MW (710 MW in Central Sector, 130 MW in State Sector). Details are as under :-

Sl. No.	Particular	Unit Nos.	Cap. (MW)	Commissioning As programmed	Commissioning Actual(A)/ Anticipated	COD As programmed	COD Actual(A)/ Anticipated
A.	Central Sector						
1	Pare NEEPCO, Arunachal Pradesh 2x55=110 MW	Unit # 1 Unit # 2	55 55	May 18 May 18	24.05.2018 16.05.2018	June 18 June 18	28.05.2018 21.05.2018
2	Kameng * NEEPCO, Arunachal Pradesh 4x150=600 MW	Unit # 1 Unit # 2 Unit # 3 Unit # 4	150 150 150 150	2018-19 2018-19 2018-19 2018-19	Slipping to 2019-20	2018-19 2018-19 2018-19 2018-19	Slipping to 2019-20
	Sub- total (A):		710 MW		110 MW		110 MW
В.	State Sector						

Sl. No.	Particular	Unit Nos.	Cap. (MW)	Commissioning As programmed	Commissioning Actual(A)/ Anticipated	COD As programmed	COD Actual(A)/ Anticipated
3	Uhl - III BVPCL, H.P. 3x33.33=100 MW	Unit #1 Unit # 2 Unit # 3	33.33 33.33 33.33	Aug. 18 Aug. 18 Sep. 18	Slipping to 2019-20	Aug. 18 Aug. 18 Sep. 18	Slipping to 2019-20
4	Pulichintala TSGENCO,Telangana 4x30=120 MW	Unit #4	30	08.09.2018		Sept. 18	08.09.2018
	Sub- total (B):		130		30 MW		
	Total (A+B)		840 MW		140 MW	Total Comm. 140 MW	

CHAPTER-1

Milestones achieved during the Quarter October ~ December, 2018

- 1. Units Commissioned :- Nil.
- 2. Re-Start of Stalled Hydro Projects:-
- i) Sorang HEP (2x50= 100 MW): The works have Re-started. (Works had stopped since Nov, 2015 due to rupture in the surface penstock pipe during the trial run Unit # 2).
- **Tehri PSS (4x250=1000 MW): The works have Re-started.** (Works were stalled since April, 2018 due to funds constraints with contractor).
- **Tidong HEP(2X50=100MW) :-** Project taken over by M/S Statcraft India Pvt. Ltd. on 04.09.2018.
- 3. **Bidding of Teesta-VI HEP:** NHPC Ltd. emerged as the H1 Bidder during NCLT bidding process. PIB meeting to be held soon.

CHAPTER - 2
Plan wise Hydro capacity Target Vs Achievement since 4th Plan

Plan	Target (MW) (Original)	Capacity Addition (MW)	% Achieved
4th Plan	3518.00	1058.39	30.08
(1969-74)			
5th Plan	4654.00	3867.77	83.11
(1974-79)			
Annual Plan	548.00	550.90	100.53
(1979-80)			
6th Plan	4768.00	3076.05	64.51
(1980-85)			
7th Plan	5541.25	3828.41	69.09
(1985-90)			
Annual Plan	1006.50	445.50	44.26
(1990-91)			
Annual Plan	754.30	436.00	57.80
(1991-92)			
8th Plan	9282.15	2427.65	26.15
(1992-97)			
9th Plan	9817.70	4538.25	46.23
(1997-02)			
10th Plan	14393.20	7886	54.79
(2002-07)			
11th Plan	15627.00	5544	35.48
(2007-12)			
12 th Plan	10897.00	5479	50.28
(2012-17)			
2017-18	1305	795	60.92
2018-19	840	140	16.67
(up to Dec '18)			

CHAPTER - 2.1

Year/Plan wise Hydro Capacity Addition in the Country

S.No.	Year	Target (Original)	Capacity Addition (MW)	% Achieved	Remarks
,	1st Five Year		to 31.12.55)		
1	1951		15.89		
2	1952		140.00		
3	1953		16.00		
4	1954		62.17		
5	1955		146.13		
5	Total:		380.19		
	2nd Five Year				
6	1956		121.96		
7	1957-58		152.48		
8			147.52		
9	1958-59				
	1959-60		168.71		
10	1960-61		386.51		
	Total :		<u>977.18</u>		
	3rd Five Year	Plan (1.4.61	to 31.03.66)		
11	1961-62		502.44		
12	1962-63		517.25		
13	1963-64		230.67		
14	1964-65		221.71		
15	1965-66		<u>735.01</u>		
	Total :		2207.08		
	Annual Plans	(1966-67, 67			
16	1966-67	,	633.48		
17	1967-68		729.70		
18	1968-69		419.99		
	4th Five Year	Plan (1.4.69			
19	1969-70	(227.79		
20	1970-71		248.53		
21	1971-72		228.38		
22	1972-73		173.80		
23	1973-74		179.89		
20	Total:	3518	1058.39	30.08	
	5th Five Year			30.00	
0.4		Piaii (1.4.74	•		
24	1974-75		563.94		
25	1975-76		934.36		
26	1976-77		561.30		
27	1977-78		995.32		
28	1978-79	40	<u>812.85</u>		
	Total :		<u>3867.77</u>	81.11	
	Annual Plan (•			
29	1979-80	548	550.90	100.18	
	6th Five Year	Plan (1.4.80	to 31.03.85)		
30	1980-81		407.25		
31	1981-82		381.59		
32	1982-83		883.05		
33	1983-84		799.70		
34	1984-85		604.46		
	Total :	4768	3076.05	64.51	

S.No.	Year	Target	Capacity	% Achieved	Remarks
0		(Original)	Addition (MW)	707101110700	Tiomanico
	7th Five Year	<u> </u>			
35	1985-86	•	1012.00		
36	1986-87		704.525		
37	1987-88		1069.285		
38	1988-89		532.70		
39	1989-90		509.90		
	Total :	5541.25	3828.41	69.09	
	Annual Plans	(1990-91, 91	-92)		
40	1990-91	1006.5	445.50	44.26	
41	1991-92	754.3	436.00	57.8	
	8th Five Year	Plan (1.4.92	to 31.03.97)		
42	1992-93	372.95	372.95		
43	1993-94	957.65	797.15		
44	1994-95	1192.55	450.00		
45	1995-96	1846	147.05		
46	1996-97	4913	<u>660.50</u>		
	Total :	9282.15	<u>2427.65</u>	26.15	
	9th Five Year	Plan (1.4.97	to 31.03.2002)		
47	1997-98	233	233.00		
48	1998-99	312	542.50		
49	1999-2000	1543	1371.50		
50	2000-01	2223	1285.00		
51	2001-02	5506.7	<u>1106.25</u>		
	Total :	9817.7	<u>4538.25</u>	46.22	
	10th Five Yea	r Plan (1.4.0	2 to 31.03.07)		
52	2002-03	585	635.00		
53	2003-04	3740	2590.00		Highest till date.
54	2004-05	2401	1015.00		
55	2005-06	2010	1340.00		
56	2006-07	5657	2306.00		3rd Hightest
	Total :	14393	7886.00	54.79	_
	11th Five Yea	r Plan (1.4.0	7 to 31.03.12)		
57	2007-08	2423	2423		2nd Highest.
58	2008-09	1097	969		
59	2009-10	1805	39		
60	2010-11	1741	690		
61	2011-12	8561	1423		
	Total :	15627	5544.00	35.48	=
	12th Five Yea	r Plan (1.4.1	2 to 31.03.17)		=
62	2012-13	802 🖈	510		
63	2013-14	1198 ★	1058		
64	2014-15	842 🛣	736		
65	2015-16	1691 ★	1516		
66	2016-17	1714 ★	1659		4th Highest
	Total :		5479	50.23	_ ~
67	2017-18	1305	795	60.92	-
68	2018-19	840	140	16.67	(as on 31.12.2018)
					•

Note: Figures from 1951 to 1984-85 indicate uprated/derated capacities.

[★] Targets at the beginning of the year.

Hydro Capacity Addition during the Year 2012-13

Chapter- 2.2a

Sl. No.	Particular	Unit Nos.	Target (MW)	Commissioning as programmed	Actual (MW)	Actual (A)/ Anticipated	Remarks
	A. Central Sector						
1.	Chamera-III	1	77	Jun-12	77	28.06.2012(A)	
	NHPC, H.P.	2	77	Aug-12	77	12.06.2012(A)	
	3x77= 231 MW	3	77	Oct -12	77	07.06.2012(A)	
2.	Uri-II	1	60	Aug -12	-	Slipped	- Local agitation from mid
	NHPC, J&K	2	60	Sept -12		Slipped	March, 12 to June, 12 end.
	4x60 = 240 MW	3 4	60 60	Nov-12 Dec-12		Slipped	- TRT was flooded on 17.09.12 due to flash flood.
		4	60	Dec-12		Slipped	 Filling of U/s Water conductor system delayed due to agitation by local people demanding employment in NHPC. Commissioned in 2013-14.
3.	Chutak	1	11	Sept-12	11	22.11.2012(A)	- Commissioned in 2013-14.
٥.	NHPC, J&K	2	11	Sept-12 Sept-12	11 11	08.11.2012(A)	
	4x11 = 44 MW	3	11	Nov -12	11	11.11.2012(A)	
		4	11	Dec-12	11	28.01.2013(A)	
4.	Parbati-III	1	130	Mar-13	-	Slipped	- Non-availability of
	NHPC, HP						Transmission system.
	4x130 = 520 MW						- Completion of Surge shaft gates.
							-Commissioned in 2013-14
	Sub- total (A):		645		275		-Commissioned in 2013-14
	B. State Sector		010		270		
5.	Bhawani Kattalai -II	1	15	June-12	-	Slipped	- Unit #1&2 synchronised at part
	TANGEDCO, T.N Tamil Nadu, 2x15 = 30 MW	2	15	July-12			load in July,11 & Sept,11 - Reservoir filling delayed on account of less release from Mettur dam Commissioned in 2013-14
6.	Bhawani Kattalai -III	1	15	Oct-12	15	08.12.12(A)	
	TANGEDCO, T.N $2x15 = 30 \text{ MW}$						
7.	Myntdu	3	42	Mar-13	42	07.03.2013(A)	
	MeECL, Meghalaya						
	3x42 = 126 MW						
	Sub- total (B):		87		57		
	C. Private Sector						
8.	Budhil	1	35	May-12	35	30.05.2012(A)	
	Lanco H P 2x35=70 MW	2	35	July-12	35	26.05.2012(A)	
	Sub- total (C):		70		70		
	, ,						
Outei	Total (A+B+C) de the programme of 201	2-13	802		402		1
	• 0			2012 14	22	20.04.2042(1)	I
1.	Teesta Low Dam –III NHPC, WB	1 2	-	2013-14 2013-14	33	30.01.2013(A)	
	4x33=132 MW	3	-	2013-14 2013.14	33 33	20.01.2013(A) 24.02.2013(A)	
2.	Jaldhaka (WBSEDCL)	4		-	9	08.10.2012(A)	
	West Bengal					VV.10.2012(/1)	
	4x9=36 MW Sub- total : Outside		_		108		
	Grand Total: 2012-13		802		510		
	Granu Total; 2012-13		002		310		

Chapter- 2.2b

Hydro Capacity Addition during the Year 2013-14

			1		ion during the		T
Sl. No.	Particular	Unit Nos.	Capacit Target	y (MW) Actual	Commissioning as per program	Actual (A)/ Anticipated	Remarks
A Ce	entral Sector		Target	Actual			
1	Teesta Low Dam-III NHPC, WB. 4x33= 132 MW	Unit #4	33	33	April-13	01.04.2013(A)	
2	Uri-II NHPC, J&K 4x60= 240 MW	Unit # 1 Unit # 2 Unit # 3 Unit # 4	60 60 60	60 60 60	May-13 June- 13 July- 13 July- 13	25.09.2013 (A) 16.11.2013 (A) 27.09.2013 (A) 02.02.2014 (A)	
3	Parbati-III NHPC, HP 4x130= 520 MW	Unit # 1 Unit # 2 Unit # 3	130 130 130	130 130 130	June-13 July -13 Feb- 14	18.02.2014 (A) 27.02.2014 (A) 15.03.2014 (A)	
4	Nimoo Bazgo NHPC, J&K 3x15 =45 MW	Unit # 1 Unit # 2 Unit # 3	15 15 15	15 15 15	Dec- 13 Nov -13 Nov-13	02.11.2013 (A) 31.10.2013 (A) 30.10.2013 (A)	
5	Rampur SJVN Limited, HP. 6x68.67 = 412 MW	Unit # 1 Unit # 2 Unit # 5	68.67 68.67 68.67	68.67 68.67 68.67	Jan- 14 Feb- 14 Mar- 14	23.03.2014 (A) 21.03.2014 (A) 29.03.2014 (A)	
	Sub- total (A):		914	914			
B. Sta	ate Sector						
6.	Lower Jurala APGENCO, A.P. (6x40=240 MW)	Unit # 1	40	-	Dec-13	Slipped	-Unit was synchronized at part load on 29.12.13, but full load commissioning could not be achieved due to non-availability of sufficient waterCommissioned dur. 2015-16.
7	Bhawani Kattalai -II TANGEDCO, T.N Tamil Nadu, 2x15 = 30 MW	Unit # 1 Unit # 2	15 15	15 15	July -13 Aug- 13	27.08.2013 (A) 06.09.2013 (A)	
8	Bhawani Kattalai -III TANGEDCO, T.N Tamil Nadu, 2x15 = 30 MW	Unit # 2	15	15	June -13	25.09.2013 (A)	
	Sub- total (B):		85	45			
C. Pr 9	ivate Sector Sorang Himachal Sorang Power Pvt. Ltd, H P. 2x50=100 MW	Unit # 1 Unit # 2	50 50	-	Nov-11 Dec-11	Slipped	Commissioning delayed, cracks developed in penstock during filling of water conductor system in 1 st week of Nov-2013. Slipped to 2019-20 subject to Re-Start of works.
10	Chuzachen Gati Infra. Limited, Sikkim 2x49.5= 99 MW	Unit # 1 Unit # 2	49.5 49.5	49.5 49.5	June -13 July -13	21.04.2013(A) 20.04.2013(A)	
	Sub- total (C):		199	99			
	Total (A+B+C)		1198	1058			
							1

Out side RFD achievements: Unit # 2 (40 MW) of Lower Jurala HEP was synchronized at part load on 10.01.2014, but full load commissioning could not be achieved due to non-availability of sufficient water.

Chapter- 2.2c

Hydro Capacity Addition during the Year 2014-15

Sl.	Particular	Unit	Camaaitu		Commissioning		Remarks
Si. No.		Nos.	Capacity	1	Commissioning as per program	Actual (A)/ Anticipated	Kemarks
		1105.	Target	Actual	as per program	Anticipated	
A. (Central Sector						
1	Parbati-III	Unit #4	130	130	Aug- 14	22.05.2014 (A)	
	NHPC, HP						
	4x130 = 520 MW						
2	Rampur	Unit #3	68.67	68.67	Jun 14	31.07.2014(A)	
	SJVN Limited, HP.	Unit #4	68.67	68.67	May 14	12.06.2014(A)	
	6x68.67 = 412 MW	Unit # 6	68.67	68.67	Apr 14	04.12.2014(A)	
Out	t side the Programm	e		_			
3	Koldam	Unit # 1	200	200	Mar-15	31.03.2015 (A)	
	NTPC, H.P.	Unit # 2	200	200	Mar-15	30.03.2015 (A)	
	4x200 = 800 MW					, ,	
	Sub- total (A):		336	736			
B. S	State Sector			I			
4	Lower Jurala	Unit # 1	40	0	Jul14	Slipped	- Slipped due to flooding
	TSGENCO,	Unit #2	40	0	Jul14	**	of Power House on
	Telangana	Unit #3	40	0	Oct14		30.07.2014 during
	6x40 = 240 MW	Unit #4	40	0	Mar15		synchronization process
							for Unit # 1 to Unit# 3.
							- Commissioned during 2015-16.
5	Nagarjuna Sagar	Unit # 1	25	0	Sep-14	Slipped	- Commissioning delayed
,	APGENCO, A.P.	Unit # 2	25	0	Dec-14	Shipped	due to non-availability of
	2x25 = 50 MW						water.
							- Commissioned during
							2016-17.
	Sub- total (B):		210	0			
<u>C.</u> 1	Private Sector						
6	Jorethang Loop	Unit # 1	48	0	Feb-15	Slipped	- Slipped due to non-
	DANS Pvt. Ltd.,	Unit # 2	48	0	Mar-15		completion of HRT.
	Sikkim						- Commissioned during
7	2x48= 96 MW	TT '. # 6	200	0		C1: 1	2015-16.
7	Teesta-III Teesta Urja, Sikkim	Unit # 6	200	0		Slipped	- Slipped due to Financial crunch with the
	6x200= 1200 MW						Developer.
	1200 1711						- Commissioned during
							2016-17.
	Sub- total (C):		296	0			
	Total (A+B+C)		842	736			

Out side RFD achievements:

Unit #1 & # 2 (400 MW) of Kol Dam HEP commissioned during March, 2015.

Chapter- 2.2d

Hydro Capacity Addition during the Year 2015-16

CI.				•	To · · ·		
Sl. No.	Particular	Unit Nos.	Target	Actual	Commissioning as	Actual(A)/ Anticipated	Remarks
10.		1105.	Capaci	ity (MW)	programmed	Anucipateu	
۸.	Central Sector				1 3		
1	Koldam	Unit #3	200	200	4/15	10.04.2015(A)	Commissioned
	NTPC, HP 4x200= 800 MW	Unit # 4	200	200	5/15	12.06.2015(A)	
2	Teesta Low Dam–IV NHPC, W.B 4x40 = 160 MW	Unit # 1 Unit # 2	40 40	40 40	2/16 3/16	14.02.2016 16.03.2016	Commissioned
3	Pare NEEPCO, Ar. Pradesh 2x55=110 MW	Unit # 1 Unit # 2	55 55		8/12 8/12	Slipped Slipped	Slipped due to inundation of dam area with flood water after overtopping of Coffer Dam in June'15 and many times thereafter. Slow progress of works. Commissioned in 2018-19.
	Sub- total (A):		590	480			Achieved:-480 MW
B.	State Sector						
4	Baglihar - II JKPDC, J&K	Unit # 1 Unit # 2	150 150	150 150	9/15 9/15	05.09.2015(A) 29.09.2015(A)	Commissioned
	3x150= 450 MW	Unit # 3	150	150	2016-17	26.10.2015(A)	
5	Kashang – I HPPCL, H.P. 1x65=65 MW	Unit # 1	65		3/16	Slipped	Commissioned in 2016-17
6	Lower Jurala TSGENCO, Telangana 6x40= 240 MW	Unit # 1 Unit # 2 Unit # 3 Unit # 4	40 40 40 40	40 40 40 40	7/15 8/15 9/15 10/15	14.10.2015(A) 30.09.2015(A) 04.01.2016(A) 05.03.2016(A)	Commissioned
7	Nagarjuna Sagar TR APGENCO, AP 2x25=50 MW	Unit # 1 Unit # 2	25 25		7/15 7/15	Slipped Slipped	Unit 1 & 2 could not be commissioned due to non-availability of rated discharge.
	Sub- total (B):		575	610			Achieved:-610 MW
C.	Private Sector						
8	Sorang HSPCL, H.P. 2x50 = 100 MW	Unit # 1 Unit # 2	50 50		11/11 12/11	Slipped Slipped	Unit # 1 synchronized, but could not be commissioned due to non-availability of rated discharge. Penstock ruptured on 18.11.2015. Slipping to 2019-20 subject to Restart of works.
9	Srinagar AHPCL, Uttarakhand 4x82.5=330	Unit # 1 Unit # 2 Unit # 3 Unit # 4	82.5 82.5 82.5 82.5	82.5 82.5 82.5 82.5	4/15 4/15 5/15 6/15	10.04.2015(A) 08.06.2015(A) 20.04.2015(A) 03.06.2015(A)	Commissioned
10	Jorethang Loop DANS Pvt. Ltd., Sikkim 2x48= 96 MW	Unit # 1 Unit # 2	48 48	48 48	9/15 10/15	22.09.2015(A) 23.09.2015(A)	Commissioned
	Sub- total (C):		526	426			Achieved:-426 MW
	Total (A+B+C)		1691	1516			Achieved:-1516 MW
	·	Note: 151	6 MW out	of 1691 MW	is Commissioned du	uring 2015-16.	1

Out side RFD achievements:

Unit #3 (150 MW) of Baglihar-II HEP commissioned ahead of Programme during Oct-2015.

Chapter- 2.2e

Hydro Capacity Addition during the Year 2016-17

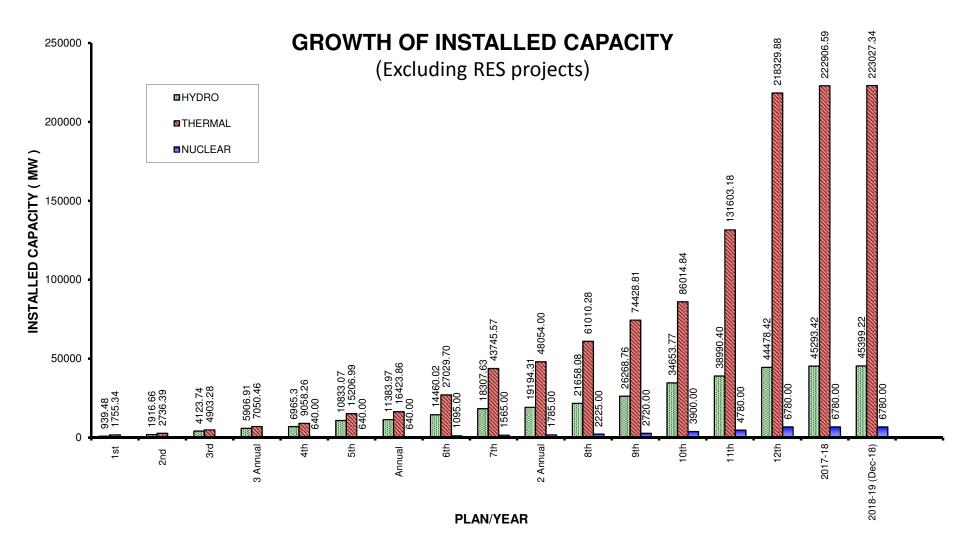
		Installed	capacity 1		ty (MW)	Comp	nissioning	
Sl.		Capacity	Unit	Capacii	ly (IVI VV)	Comin	mssioning	
No.	Particular	No.xMW	Nos.	Target	Actual	As Programmed	Actual(A)/ Anticipated	Remarks
A.	Central Sector	•					•	
1	Teesta Low Dam IV NHPC, West Bengal	4x40 = 160 MW	Unit # 3 Unit # 4	40 40	40 40	Jun.16 Sep.16	03.07.2016(A) 11.08.2016(A)	Commissioned Commissioned
2	Pare NEEPCO, Ar. Pradesh	2x55=110 MW	Unit # 1 Unit # 2	55 55	-	Aug.12 Aug.12	Slipped Slipped	Commissioned during 2018-19.
3	Kameng NEEPCO, Ar. Pradesh	4x150= 600 MW	Unit # 1 Unit # 2	150 150		Dec.'09 Dec.'09	Slipped Slipped	Slipped Slipped
	Sub- total (C.S.):			490	80			
B.	State Sector	<u> </u>		<u>I</u>	1			
1	Sainj HPPCL, H.P.	2x50= 100 MW	Unit # 1 Unit # 2	50 50		Dec.16 Jan.17	Slipped Slipped	Commissioned in 2017-18
2	Kashang – I HPPCL, H.P.	1x65=65 MW	Unit # 1	65	65	May 16	10.10.2016(A)	Commissioned
3	Lower Jurala TSGENCO, Telangana	6x40= 240 MW	Unit # 5 Unit # 6	40 40	40 40	Sept.16 Nov.16	20.08.2016(A) 29.09.2016(A)	Commissioned Commissioned
4	Pulichintala TSGENCO, Telangana	4x30=120 MW	Unit # 1 Unit # 2	30 30	30	Aug.16 Dec16	25.09.2016(A) 2017-18	Commissioned Slipped
5	New Umtru MePGCL,Meghalaya	2x20=40 MW	Unit # 1 Unit # 2	20 20		Nov.16 Dec.16	Slipped Slipped	Commissioned in 2017-18
6	Teesta-III Teesta Urja Ltd. Sikkim	6x200= 1200 MW	Unit #1 Unit # 2 Unit # 3	200 200 200	200 200 200	Dec.16 Jan.17 Feb.17	15.01.2017(A) 27.01.2017(A) 14.01.2017(A)	Commissioned Commissioned Commissioned
7	Nagarjuna Sagar TR APGENCO, Telangana	2x25= 50 MW	Unit #1 Unit #2	25 25	25 25	Aug.16 Aug.16	05.01.2017(A) 28.01.2017(A)	Commissioned Commissioned
	Sub- total (B):			995	825			
C.	Private Sector							
1	Chanju-I IA Energy ; H.P.	3x12= 36 MW	Unit # 1 Unit # 2 Unit # 3	12 12 12	12 12	July 16 Sept.16 Dec.16	17.02.2017(A) 01.02.2017(A) Slipped	Commissioned Commissioned Comm. 2017-18
2	Dikchu Sneha Kinetic Power Projects (P).Ltd., Sikkim	2x48= 96 MW	Unit # 1 Unit # 2	48 48	-	July.16 Sept.16	Slipped Slipped	Comm. 2017-18 Comm. 2017-18
3	Tashiding Shiga Energy Pvt. Ltd. Sikkim	2x48.5= 97 MW	Unit # 1 Unit # 2	48.5 48.5	-	Jan.17 Feb.17	Slipped Slipped	Comm. 2017-18 Comm. 2017-18
	Sub- total (P.S.):			229	24			
	Total C.S.+S.S.+P.S.)			1714	929			
	Out Side P	rogramme		ı		l		1
1	Kashang-II & III HPPCL , HP	1x65+1x65 = 130MW	Unit # 1 Unit # 2	65 65	65 65	NA NA	02.01.2017(A) 22.08.2016(A)	Commissioned Commissioned
2.	Teesta-III Teesta Urja Ltd. Sikkim	6x200=120 0 MW	Unit #4 Unit # 5 Unit # 6	200 200 200	200 200 200	Outside Programm e	16.02.2017(A) 24.01.2017(A) 28.01.2017(A)	Commissioned Commissioned Commissioned
	Total Outsi	de Programn	ne:		730			
· <u> </u>	Grand Tota	1 (31.03.2017)		1659			

Hydro Capacity Addition during the Year 2017-18

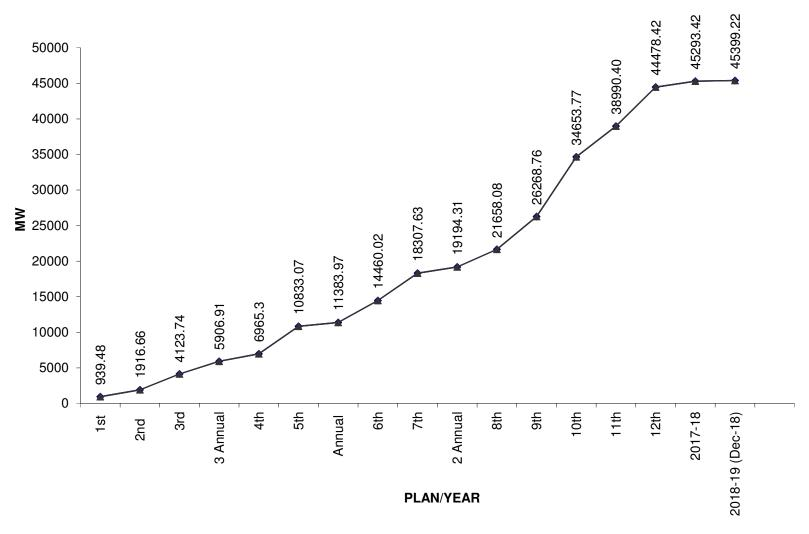
Chapter- 2.2f

Sl.	Particular	Unit	Target	Actual	Commissioning	Actual(A)/	Remarks / Critical
No.		Nos.	Capacit	y (MW)	as programmed	- Anticipated	Issues
A.	Central Sector						
1	Tuirial NEEPCO, Mizoram 2x30 = 60 MW	Unit # 1 Unit # 2	30 30	30 30	Jun '17 Sep '17	25.08.2017(A) 28.11.2017(A)	Slipped from 1 st Quarter Slipped from 2 nd Quarter
2	Kishanganga NHPC, J&K 3x110 = 330 MW	Unit #1 Unit # 2 Unit # 3	110 110 110	110 110 110	Jan '18 Feb '18 Mar '18	13.03.2018(A) 21.03.2018(A) 30.03.2018(A)	Commissioned
3	Pare NEEPCO, Arunachal Pradesh 2x55=110 MW	Unit # 1 Unit # 2	55 55	55 55	May'18 May'18	Slipped (2018-19) Slipped (2018-19)	Commissioned in 2018-19
4	Kameng NEEPCO, Arunachal Pradesh 4x150=600 MW	Unit # 1 Unit # 2	150 150	-	Mar. '18 Mar. '18	Slipped (2018-19) Slipped (2018-19)	Leaking observed in Penstock during water filling
	Sub- total (A):		800	390	Total Commissio	oned in Central Sec	ctor : 390 MW
В.	State Sector						
1	Sainj HPPCL, H.P. 2x50= 100 MW	Unit # 1 Unit # 2	50 50	50 50	May.17 Jun.17	04.09.2017(A) 04.09.2017(A)	Slipped from 1 st Quarter Slipped from 1 st Quarter
2	Uhl - III BVPCL, H.P. 3x33.33=100 MW	Unit #1 Unit # 2 Unit # 3	33.33 33.33 33.33	-	Jan.'18 Feb.'18 Mar.'18	Slipped (2018-19) Slipped (2018-19) Slipped (2018-19)	Delay in completion of HRT lining.
3	Pulichintala TSGENCO, Telangana 4x30=120 MW	Unit # 2 Unit # 3	30 30	30 30	Aug.17 Oct.17	26.10.2017(A) 01.11.2017(A)	Slipped from 2 nd Quarter
4	New Umtru MePGCL, Meghalaya 2x20=40 MW	Unit # 1 Unit # 2	20 20	20 20	Apr.17 Jul.17	22.04.2017 (A) 30.06.2017 (A)	Commissioned ahead of programme in 1st Qtr.
	Sub- total (B):		300	200	Total Com	missioned in State	Sector :200 MW
C.	Private Sector						
1	Chanju-I IA Energy, H.P. 3x12 = 36 MW	Unit #3	12	12	May.17	26.07.2017 (A)	Slipped from 1 st Quarter
2	Dikchu Sneha Kinetic Power Projects Pvt. Ltd., Sikkim,2x48MW= 96	Unit # 1 Unit # 2	48 48	48 48	Apr.17 May.17	11.04.2017 (A) 12.04.2017 (A)	
3	Tashiding Shiga Energy Pvt. Ltd. Sikkim 2x48.5= 97 MW	Unit # 1 Unit # 2	48.5 48.5	48.5 48.5	Jul.17 Aug.17	06.11.2017 (A) 06.11.2017(A)	Slipped from 2 nd Quarter Slipped from 2 nd Quarter
	Sub- total (C):		205	205	Total Comm	issioned in Private	e Sector : 205 MW
	Total (A+B+C)		1305		Total Comn	nissioned during 2	017-18 : 795 MW.

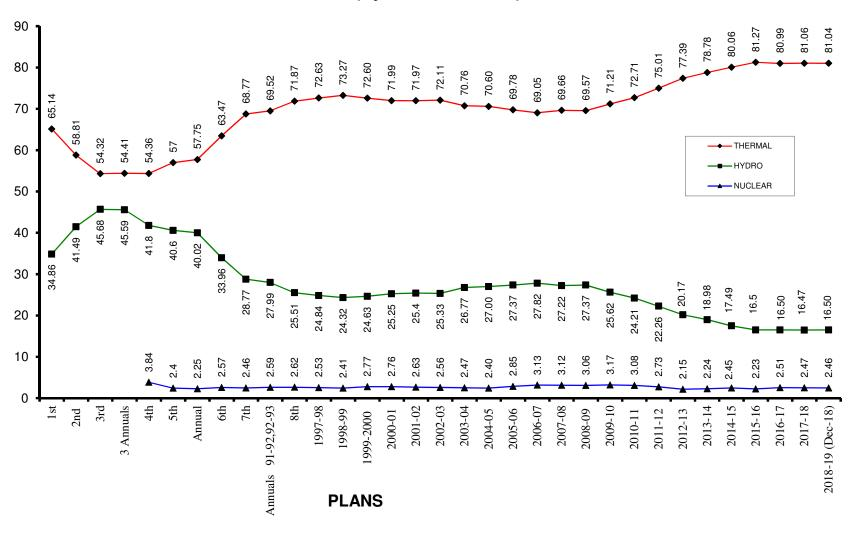
CHAPTER - 3



Chapter 3.1
Growth of Hydro Capacity in MW



TREND OF CAPACITY ADDITION AS % OF TOTAL (Hydro Thermal mix)



Chapter 5
Sanctioned Hydro Electric Projects for Construction
(Excluding projects under Ministry of New & Renewable Energy)

	(Excluding projects under Ministry of New & Renewable Energy)								
SI. No.	Name of Scheme	State	I.C.	Benefits	Date of	Commissioned/ Commissioning			
NO.	Commissioned during 2018-19		(No. x MW)	(MW)	Approval	Commissioning			
1	<u>Central Sector</u> Pare (NEEPCO)	4 D	2.55	110.00	04.02.08	M. 2010			
'		Ar.Pr.	2x55	110.00	04.02.00	May-2018			
2	State Sector	m 1	4.20	20.00	25.04.05	00.00.0010			
2	Pulichintala (TSGENCO)	Telangana	4x30	30.00	25.04.07	08.09.2018			
	Commissioned during 2018-19 (upto 31.12.	2018)	;	140.00					
	Under Execution								
	Central Sector								
1	Pakal Dul (CVPPL)	J&K	4x250	1000.00	28.10.14	2023-24			
2	Parbati St. II (NHPC)	H.P.	4x200	800.00	11.09.02	2021-22			
3	Tapovan Vishnugad (NTPC)	Uttarakhand	4x130	520.00	11/2006	2020-21			
4	Subansiri Lower (NHPC)	Ar. Pr./Assam	8x250	2000.00	09.09.03	2022-23 *			
5	Kameng (NEEPCO)	Ar. Pr.	4x150	600.00	02.12.04	2019-20			
6	Tehri PSS (THDC)	Uttarakhand	4x250	1000.00	18.07.06	2021-22			
7	Lata Tapovan (NTPC)	Uttarakhand	3x57	171.00	17.07.12	2022-23 *			
8	Vishnugad Pipalkoti (THDC)	Uttarakhand	4x111	444.00	21.08.08	2022-23			
9	Ramam-III (NTPC)	West Bengal	3x40	120.00		2021-22			
10	Naitwar Mori (SJVN)	Uttarakhand	2x30	60.00	16.10.17	2021-22			
	Sub- total (Central	Sector):		6715.00					
	State Sector	***				2224 22			
11	(J&K	3x12.5	37.50		2021-22			
	Lower Kalnai (JKSPDC)	J&K	2x24	48.00	16.08.13				
	Uhl-III (BVPCL)	H.P.	3x33.33	100.00		2019-20			
14	Swara Hadaa (Hi i CE)	H.P.	3x37	111.00		2019-20			
15 16	()	H.P.	3x150	450.00		2023-25			
17	. 5 ()	Uttarakhand	2x60 3x33+3x33+1x8	120.00 206.00	25.10.11 04.05.11				
18		Punjab Maharashtra	2x40	80.00		2021-22			
19	Indrasagar Polavaram (PPA)	Andhra Pradesh	12x80	960.00		2021-23			
20	Pallivasal (KSEB)	Kerala	2x30	60.00	Jan., 07	2021-22			
21	· · · ·								
22	Thottiyar (KSEB) Kundah Pumped Storage-I (TANGENDCO)	Kerala	1x30+1x10	40.00		2020-21			
22	Sub- total (State S	Tamil Nadu	1x125	125.00 2337.50	13.02.16	2022-23			
	Private Sector	sector).		2337.30					
23	Ratle (Ratle Hydro) #	10.17	4205 - 120	950.00	10 12 12	2022 24 *			
24	Sorang (Himachal Sorang Power)	J&K H.P.	4x205+1x30 2x50	850.00 100.00	09.06.06	2023-24 *			
25		H.P.	2x50 2x50						
26	Tidong-I (NSL Power)			100.00		2021-22			
27	Tangnu Romai- I (NSL Power)	H.P.	2x22	44.00	30.11.07				
21	Bajoli Holi (GMR)	H.P.	3x60	180.00	30.12.11	2019-20			
28	Phata Byung (LANCO)	Uttarakhand	2x38	76.00	06.10.08	2021-22 *			
29	Singoli Bhatwari (L&T)	Uttarakhand	3x33	99.00		2019-20			
	· ,								
30	Maheshwar (SMHPCL) ##	M.P.	10x40	400.00		2020-21 *			
31	Teesta St. VI (LANCO) ####	Sikkim	4x125	500.00		2021-22 *			
32	Rangit-IV (JAL Power)	Sikkim	3x40	120.00	06.07.07	2021-22 *			
33	Bhasmey (GATI Infrstructure)	Sikkim	2x25.5	51.00	Dec-08	2021-22 *			
34	Rangit-II (Sikkim Hydro Power)	Sikkim	2x33	66.00	10.02.10				
35	Rongnichu (Madhya Bharat Power)	Sikkim	2x48	96.00	01.10.08	2020-21			
36	Panan (Himagiri Hydro Energy)	Sikkim	4x75	300.00	07.03.11	2022-23 *			
37	Gongri (Dirang Energy) ###	Ar. Pradesh	2x72	144.00	04.02.13	2022-23 *			
	Sub- total (Private			3126.00					
	Total - Under execution (a	as on 31.12.2018))	12178.50					

Govt. of J&K, PDD have terminated PPA on 09.02.2017 and directed JKSPDC to take over the project.

PFC as lead lender have acquired majority equity i.e. 51% in the SMHPCL w.e.f. 1st June, 2016. Matter Sub-judice.

State Govt. terminated the agreement with developer for execution of project.

NHPC emerged as H1 bidder during NCLT bidding process. PIB meeting to be held soon.

Chapter 6

Status of Under Execution Hydro Electric Projects (above 25 MW) in the Country

	/ Approval Capacity (MW) Broad Features Cost (original/latest) In Rs. Crores.	<u>Sch.</u> (original/ Now Ant.		Critical issues
A(i)	Projects Commission Central Sector	ed during 2	2017-18	
1.	Tuirial NEEPCO Revised CCEA 14.01.2011 2x30= 60 MW Broad Features: Dam: Earthfill, L - 250 M H - 75 M Diversion Tunnel: Partly circular & partly modified horse shoe Diameter Diverted concrete portion 6 M steel liner portion 6M, 5.6 M & 3.6 M Power tunnel: Concrete Portion - 200 M Steel Liner Portion - 140M, 80M & 2.30 M Cost: Original:368.72 Latest: 1329.43	<u>Mizoram</u> <u>2006-07</u> 2017-18	Unit # 1 – Commissioned on 25.08.2017. Unit # 2 – Commissioned on 28.11.2017.	- Commissioned
2.	Kishanganga NHPC 14.01.2009 3x110 = 330 MW Broad Features: Dam – 37m High CFRD, HRT- 6.0m x 24 km long S.Shaft-17.75 dia x 104m Height P.House- Underground 113mx 21m x 45.5m. Turbine- Pelton wheel Swyd 220 kV Cost: Original:3642.04 Latest: 5882.01 (01/17 PL)	<u>J&K</u> <u>2014-15</u> 2017-18	Unit # 1: Commissioned on 13.03.2018. Unit # 2: Commissioned on 21.03.2018. Unit # 3: Commissioned on 30.03.2018.	- Commissioned
	State Sector	Manhalaus	Unit #4 - Commissioned on 00 04 0047	0
3.	New Umtru MePGCL, 2x20=40 Broad Features: Diversion Structur- Gated structure (FRL- 130.1m, MDDL-123.3m) HRT- 5m dia, 750m long P.House- Deep Set SWYD- 132 kV Cost: Original: 226.40 Latest: 599.00	Meghalaya 2011-12 2017-18	Unit # 1 : Commissioned on 22.04.2017. Unit # 2 : Commissioned on 30.06.2017.	- Commissioned

SI. No.	Name of Project Executing Agency Date of CEA clearance / Approval Capacity (MW) Broad Features Cost (original/latest) In Rs. Crores.	State Comm. Sch. (original/ Now Ant.	Broad Present Status / Critical Area	Remarks/ Critical issues
4.	Sainj H.P. Power Corpn. Ltd. 2 X50=100 MW 29.12.2010 Cost:Original 784.56 Latest 784.56	<u>H.P.</u> <u>2014-15</u> 2017-18	Unit # 1: Commissioned on 04.09.2017. Unit # 2: Commissioned on 04.09.2017.	- Commissioned
5a.	Pulichintala TSGENCO 120 MW (4x30 MW) (3 Unit Comm.) 25.04.2007 Broad Features: Design Head: 24 M Power House: Surface Turbine: V. Kaplan Annual Energy: 220 MU Cost: Original: 380.00 Latest: 563.49	<u>Telengana</u> <u>2009-11</u> 2018-19	Unit #1: Commissioned on 25.09.2016 Unit #2: Commissioned on 26.10.2017 Unit #3: Commissioned on 01.11.2017. Unit #4: Commissioned during 2018-19.	- Commissioned
6.	Private Sector Dikchu Sneha Kinetic Power Projects Pvt. Ltd. 21.10.2011 2x48= 96 MW Broad Features: Dam-35m High, Concrete Gravity HRT-4m dia &4.6 km length Circular. Surge Shaft- 65m High & 9m dia. P.House-Underground Turbine-Vertical Francis TRT-4m dia & 1000m length Swityard- 60mx30m size Cost: Original:639.57 Latest: 1140.00	<u>Sikkim</u> 2013-14 2017-18	Unit #1: Commissioned on 11.04.2017. Unit #2: Commissioned on 12.04.2017.	- Commissioned
7.	Chanju-I M/s IA Energy 24.04.2010 3x12=36 MW Cost :Original : 295.09 Latest : 295.09	<u>H.P.</u> 2014-15 2017-18	Unit #1: Commissioned on 17.02.2017 Unit #2: Commissioned on 01.02.2017. Unit #3: Commissioned on 26.07.2017.	- Commissioned
8.	Tashiding M/s Shiga Energy Pvt. Ltd. 28.03.2011 2x48.5 = 97 MW Broad Features: Barrage-EL 917m HRT-4.5 m dia & 5.437 km length , Surge Shaft- 61.058m Height & 8.5m dia. Penstock- Length upto	<u>Sikkim</u> <u>2015-16</u> 2017-18	Unit #1: Commissioned on 06.11.2017 Unit #2: Commissioned on 06.11.2017.	- Commissioned

F			D 10 10 10 10 10	
SI. No.	Name of Project Executing Agency Date of CEA clearance / Approval Capacity (MW) Broad Features Cost (original/latest) In Rs. Crores.	State Comm. Sch. (original/ Now Ant.	Broad Present Status / Critical Area	Remarks/ Critical issues
	Bifucation 441.53 m After bifurcation 25 m & 30 m long P.House-Surface TRT- Open Channal & 78.5 m length. Switchyard- Outdoor, 220 KV Cost: Original: 465.95 Latest: 465.95			
(ii)	Projects Commission	ed during 2	2018-19	
9.	Central Sector Pare	Arunachal	Unit # 1: Commissioned on 28.05.2018.	- Commissioned
3.	NEEPCO 4.12.2008 2x55 = 110 MW Broad Features: Dam : 63m High, Con. Gravity Spillway – 3 nos. gates Size of gate: 10.4m (w)X 12 m(H) Crest Level: 216 m HRT: Dia – 7.5 M Length– 2810.75M Pressure Shaft: Dia: 6.4 M Length: 220M Bifucation Penstock Dia: 4.5 M Power House: Surface P.H. Size: 68 mX 25m Type of Turbine: VF TRC: Open channel 60.62 M wide 49M long Cost: Original: 573.99 Latest: 1337.76	Pradesh 2012-13 2018-19	Unit # 2: Commissioned on 21.05.2018.	- Commissioned
5b.	Pulichintala TSGENCO 120 MW (4x30 MW) (3 Unit Comm.) 25.04.2007 Broad Features: Design Head: 24 M Power House: Surface Turbine: V. Kaplan Annual Energy: 220 MU Cost: Original: 380.00 Latest: 563.49	<u>Telengana</u> <u>2009-11</u> 2018-19	Unit #1: Commissioned on 25.09.2016 Unit #2: Commissioned on 26.10.2017 Unit #3: Commissioned on 01.11.2017. Unit #4: Commissioned on 08.09.2018.	- Commissioned

SI. No.	Name of Project Executing Agency Date of CEA clearance / Approval Capacity (MW) Broad Features Cost (original/latest) In Rs. Crores.	State Comm. Sch. (original/ Now Ant.	Broad Present Status / Critical Area	Remarks/ Critical issues
B)	Hydro Capacity for be	nefits durir	ng 2018-19 & beyond.	
	Central Sector			
1	Parbati-II NHPC 11.09.2002 4x200 = 800 MW Broad Features: Dam - 85m High, 109. m long at top, concrete gravity type HRT- 6m x 31.23km P.House- Surface 23.5mx 39.7mx 123m. Turbine- Pelton Swyd 13.8/400 kV Cost: Original:3919.59 Latest: 9394.80 (04/18 PL) Contractors Civil: Gammon / Valecha HM: Om Metals E&M: BHEL	H.P. 2009-10 2021-22 (Dec '21)	Dam & Intake Structure- Concreting completed. Head Race Tunnel- 28.14 km Excavation out of 31.5km completed Total Overt lining: 26.49 km lining out of 31.5km completed. Power House: Concreting completed. Jiwa Nallah Feeder Tunnel: Completed. E&M Works: Unit # 1&2: Unit 1 & 2 have been Synchronized with grid at part load on 14.09.2018 & 22.09.2018 respectively using water from Jiwa Nallah after rectification work of left pressure shaft. Presently generation is in progress and 39.62Mus have been generated upto Nov'18. Unit # 3&4: Boxed up. HM Works: About 92% works completed. Critical Area: HRT.	Poor geology in HRT especially in Face-4 (TBM-Face).
2	Tapovan Vishnugad NTPC 11.08.2004/Nov, 2006 4x130 = 520 MW Broad Features: Barrage–5 bays of 12m HRT- 5.4m x 11.97km P.House- underground Turbine- V.Pelton Cost: Original: 2978.48 Latest: 3846.30 Contractors Civil: Rithwik/L&T / Patel HM: Om Metals E&M: BHEL	Uttara khand 2012-13 2020-21 (Dec'20)	River diversion achieved on 13.04.2013 Barrage: Excavation completed and Concreting 122230 cum out of 125575 cum completed. HRT: 9.3 Km excavation completed out of 13.72 Km, TBM struck due to cavity (5.43m completed out of 8.27km) PH Cavern: Excavation and concreting completed. Desilting Chamber & Intake: 6.81 lakhs m³ out of 7.01 lakh m³ Excavation completed. TRT: Excavation completed. Surge shaft: Excavation & Lining completed. Penstock: Excavation completed and Lining almost completed. E&M works: Pit liner erection on all 4 units completed. Turbine housing erection of all 4 units completed. Erection of EOT crane in BVC & service bay completed. Unit #1: Boxed up. Unit #2: Turbine erection in progress. Unit #3: Turbine erection in progress. Unit #4: Distributor Barrel Concreting completed. Critical: HRT	- Completion of HRT Restoration of TBM - Associated Transmission system.
3	Tehri PSS, THDC, 18.7.06 Nov-11 (Revised CCEA) 4x250=1000 MW Broad Features: Surge Shaft: U/s – 2 nos. D/s – 2 nos Power House: U/G TRT: 2, Dia 9m and Lenghth 1070m + 1160m Turbine: VF reversible	<u>Uttara</u> <u>khand</u> <u>2010-11</u> 2021-22 (Mar '22)	EPC contract has been awarded on 23.06.11 with commencement date from 27.07.11. Upstream (Tehri Dam) and Downstream (Koteshwar Dam), intake and Head Race Tunnels (2 Nos.) already completed alongwith Tehri Stage-I works. Surge Shafts upstream (2nos- 140m).: After completion of Crown slashing, widening is in progress. Erection of Gantry completed. Butterfly Valve Chamber (BVC): Crown slashing with steel ribs completed. Benching work and additional stabilization work is nearing completion. Cumulative Benching Excavation 7942 Cum (49.42%) completed. Penstock Assembly Chamber (PAC): Crown slashing with steel ribs completed. Excavation of 1st bench has been completed.	- Poor Geology in under ground works of BVC, PAC, TRT, PH Cavern etc Slow progress of works - Cash flow crisis with M/s. HCC Works are stalled since April, 2018 due to funds constraints with contractor -Works Re-started.

SI. No.	Name of Project Executing Agency Date of CEA clearance / Approval Capacity (MW) Broad Features Cost (original/latest) In Rs. Crores.	State Comm. Sch. (original/ Now Ant.	Broad Present Status / Critical Area	Remarks/ Critical issues
	pump turbine Cost: Original: 1657.60 Latest: 4401.90 Contractors Turnkey: Alstom, France/ HCC		Power House: Excavation completed. Surge Shafts downstream (2nos).: Excavation of Top Chamber completed. Surge Shaft-4: Works for Collar beam completed. Surge Shaft-3: Excavation for Collar Beam completed. Widening is under progress. TRT-3(1151 RM): Excavation in Heading 862 RM, Benching 188.5 RM. Invert Lining-126m Overt Lining -48m completed TRT-4 (1255 RM): Excavation in Heading-948 RM, Benching-422.5 RM Invert Lining-156m completed. E&M Works: Manufacturing & supplies are in progress.	
4	Lata Tapovan, NTPC Aug-2012 3x57= 171 MW Broad Features: Barrage–14 bays of 11m each HRT- 7.51 Km, 4.7m dia P.House- underground Turbine- V.Francis Cost: Original: 1527.00 Latest: 1801.07 Contractors Civil & HM: L&T E&M: BHEL	Uttara khand 2017-18 2022-23 (Subject to re-start of works)	Infrastructure works are almost completed. Main works to re-start after clearances from Hon 'ble Supreme Court. EPC contract for Civil & HM works awarded to M/s L&T on 17-08-2012. E&M package awarded to M/s BHEL on 07.12.12.	-Works of barrage & HRT yet to start due to protest by villagersConstruction work stopped vide Hon'ble Supreme Court order dated 7.5.14.
5	Vishnugad Pipakoti THDC 21.08. 2008 4x111= 444 MW Broad Features: Dam – 65m High, 89.3m long, concrete gravity HRT- 13.4 Km, 8.8m dia Horse shoe shape P. House-Underground 127mx 20.3mx 50m Turbine- Francis SWYD- 13.8/420 kV Cost: Original: 2491.58 Latest: 4105.30 Contractors Civil & HM: HCC E&M: BHEL	Uttara khand 2013-14 2022-23 (Dec '22)	River diverted on 02.04.2018. Work on construction of coffer dam is in progress. Development for TBM platform excavation 95% has been completed. Main Access Tunnel (MAT) 407m: Excavation completed upto 397.50m. HRT (13400m): 395.8m completed by DBM. Construction of Adits and infrastructure works are under progress Desilting Chambers (3 No. X 390m): Crown Slashing completed. In DC #1, DC #2 & DC #3 and Benching is under progress in DC #1 and DC#3.	-Frequent disruption of works by local people Slow progress of works - Cash flow crisis with M/s. HCC.
6	Subansiri Lower NHPC 09.09.2003 8x250= 2000 MW (1000 MW in 12 th Plan) Broad Features: Dam -116m High, concrete gravity HRT- 8 x 9.5m x 1145m Power House- Surface Turbine- Francis SWYD- 16/400 kV Cost: Original: 6285.33 Latest: 19496.34 (04/17 PL) Contractors	Arunachal Pradesh Assam 2009-11 2022-23 (Subject to re-start of works)	Dam: Excavation- 169441 cum completed out of 173000 cum. Concreting: 7.6lacs cum completed out of 19.96 lacs cum. Intake Structure: 261377 cum concreting completed out of 279454 cum. Head Race Tunnel (I-VIII): 7050 m heading excavation completed out of 7124 m. 4279 m benching excavation completed out of 7124 m. 3199 m concrete overt lining completed out of 7124 m. Surge Tunnels (8 nos.): 3109 m heading excavation completed out of 3545 m. Pressure Shaft- Vertical Pressure Shaft Slashing: 199 m excavation out of 384 m completed. Surface Power House:	- Signing of MoU with State Government of Assam. - Issue of Downstream Impact Assessment & demand for stoppage of works by anti dam activists. -Since 16.12.2011 works stopped due to agitation by various activists of Assam.

SI. No.	Name of Project Executing Agency Date of CEA clearance / Approval Capacity (MW) Broad Features Cost (original/latest) In Rs. Crores.	State Comm. Sch. (original/ Now Ant.	Broad Present Status / Critical Area	Remarks/ Critical issues
	Civil: BGS-SGS-Soma JV / L&T/Alstom HM: Texmaco E&M: Alstom		Concreting: 124887 cum out of 302600 cum completed. E&M Works: Unit #1: Elbow erection (1 to 6) and Turbine stay ring and Spiral case erection completed. Unit #2: Elbow erection (2 to 6) and Turbine stay ring and Spiral case erection completed. HM Works: Erection of diversion tunnel gates 23% completed. Erection of Intake-5: 17% completed. Erection of Intake-5: 17% completed each. 201 m pressure shaft steel liner erected out of total 1594 m. Work stopped since 16.12.11 due to agitation launched by various activists against construction of Subansiri Lower HE Project. In this regard, as decided in the tripartite meeting dated 06.12.13, discussions between Expert Group formed at the request of AASU (All Assam Students Union) and Experts of Govt. of India WhPC was held on 03.12.13. Last meeting between Expert Group of Assam and Experts of Govt. of India was held on 02.06.14 at Guwahati. Thereafter, meetings with Expert Group of Assam on 10.12.2014 and on 21.02.2016 & 22.02.2016 with various Stakeholders of Subansiri Lower Project on 11.12.2014 were held to discuss the issues. The meetings were Co-chaired by Hon'ble MOS (I/C) for Power, Coal and New & Renewable Energy and Hon'ble MOS (I/C) for Skill Development, Entrepreneurship, Youth Affairs & Sports. As decided in stakeholders meeting on 11.12.2014, a Project oversight Committee (POC) was constituted vide MoP's OM dated 13.01.2015. Due to difference in opinion on some issues mainly seismic issues, the Expert Group of Assam has submitted the final report to MoP & members of POC from Government of India have also submitted a separate report to MoP in Jan / Feb '2016. Matter related to Subansiri Lower HEP was being heard by	
			Hon'ble National Green Tribunal (NGT), Kolkata. The judgment has been pronounced by NGT Kolkata on 16.10.2017. "In this judgement, NGT has directed MOEF&CC to constitute a committee of three expert members from the field of Seismology, Geology and Hydrology and one of these members shall be from Northeast to examine the entire matter and reports of various committees constituted. The Terms of Reference (TOR) of the committee will be same as made to POC as contained in OM no. 2/5/2002-NHPC dated 13.01.2015. The MOEF&CC shall constitute the Committee within one month and the committee shall give its report in three months from the constitution of the committee to MOEF&CC which will be placed before Expert Appraisal Committee (EAC) for appraisal under Environment Impact Assessment (EIA) Notification 2006. EAC shall complete the appraisal within 60 days and place it before the competent authority for final decision." Subsequently, MoEF&CC has constituted a Committee consisting of three expert members vide order dated 27.11.2017. The committee has to give its report within 3 months from date of issue of order.	

SI. No.	Name of Project Executing Agency Date of CEA clearance / Approval Capacity (MW) Broad Features Cost (original/latest) In Rs. Crores.	State Comm. Sch. (original/ Now Ant.	Broad Present Status / Critical Area	Remarks/ Critical issues
			In the meantime, the Applicant (Sh. Aabhijeet Sharma) raised objection in NGT, Kolkata on the constitution of committee by Ministry of Environment, Forest & Climate Change (MoEF &CC). NGT, Principal Bench, New Delhi vide order dated 19.11.2018 dismissed the Application (MA) of Sh. Aabhijeet Sharma. Caveat has been filed by NHPC in Supreme Court on 22.11.2018. The hearing on Application filed by Sh. Tularam Gogoi was scheduled to be held on 14.12.2018. On hearing dated 14.12.2018, after hearing the counsel of Appellant, the court dismissed the application based on the order given in identical matter of Sh.Aabhijeet Sharma on 19.11.2018. Subsequent to order of Hon'ble NGT, Principal Bench, dated 19.11.2018, 3rd meeting of Expert Committee held on 12.12.2018 at MoEF & CC, New Delhi. Meeting with the members of POC-Assam also took place. Applicants (Sh. Aabhijeet Sharma and Sh. Tularam Gogoi) did not attend the meeting. Expert Committee visited Subansiri Lower HEP on 9.1.2019. Submission of Expert Committee Report to EAC is awaited. Signing of MOA with Govt. of Assam:- Signing of MOA with State of Assam is pending yet. NHPC had sent the draft MOA, approved by MOP, to the States of Assam and Arunachal Pradesh in April-03 for their consent / signing of Agreement. The MOA with Arunachal Pradesh Government has already been signed on 27.1.2010.	
7	Kameng NEEPCO 02 12 2004 4x150 = 600 MW Broad Features: Dam :Bichom-69m High, 247.3m long. Tenga – 24.4 High, 103m long. HRT- 6.7m dia, 14.45 km. High Pressure Tunnel (HPT)Total length 3.64 km Surge Shaft: 25m dia, 70m Height P.House- semi-U/G Turbine- Francis Cost: Original: 2496.90 Latest: 6179.96 Contractors Civil : Patel HM : Om Metals & JSC JV E&M : BHEL	Arunachal Pradesh 2009-10 2019-20	All major works related to commissioning of project completed. All Units Boxed up. Leakage observed in penstocks during water filling. Complete NDT of all circumferential joints of pressure shaft / penstock is in progress along with rectification of defects.	Rectification works of leakage observed in penstock 1&2.
8	Ramam-III NTPC Hydro Ltd. 10.09.14 3x40 = 120 MW Broad Features: Run of the River Scheme Cost: Original: 1381.84 Latest: 1592.34 Contractors	West Bengal 2019-20 2021-22 (Feb '22)	Infrastructure works are in progress. Civil & HM works of Barrage including Part HRT Package awarded to M/s Simplex –Apex JV on 10.09.14. Civil & HM works of Power House including Part HRT awarded to M/s SEW Infrastructure Ltd. on 12.12.2014. Electro-Mechanical (EM) Package awarded to M/s BHEL in Feb-2015. First stage river diversion done on 23.03.2016. First phase Barrage excavation completed and Raft concreting in	Works affected due to GJMM Andolan. Funds flow constraints with the contractor

SI. No.	Name of Project Executing Agency Date of CEA clearance / Approval Capacity (MW) Broad Features Cost (original/latest) In Rs. Crores.	State Comm. Sch. (original/ Now Ant.	Broad Present Status / Critical Area	Remarks/ Critical issues
	Civil & HM : Simplex- Apex JV / Sew E&M : BHEL		progress. Adits Excavation completed. Excavation of Desilting chamber completed and concrete lining works started. Surge Shaft: Excavation 60% completed. Pressure Shaft: Excavation 29% completed Power House: Excavation 94% completed. TRC: Excavation 84% and concreting 82% completed Switchyard: Excavation and filling completed	
9	Naitwar Mori SJVN Limited 16.10.2017 2x30=60 MW Broad Features: Barrage: 30.5m height HRT: 5.6m horse shoe, 4330m long Pressure shaft: 4m dia, 109m long Surge shaft: 18m dia, 51.65m height Cost: Original: 648.33 Latest: 648.33 Contractors Civil: JP Associates HM: GMW E&M: Voith	Uttara khand 2021-22 2021-22 (Dec,21)	LoA for civil works has been issued to M/s. Jaiprakash Associates Ltd. on 05.12.2017. Desilting Tank: Removal of slide deposit in desilting tank area is in progress. Cumulative 22,820 cum out of 48,000 cum completed. Diversion channel: Open excavation of diversion channel is in progress. Cumulative 1,01,600 cum out of 1,16,260 cum completed. Adit 1&2: Excavation of Adit #1 Completed and that of Adit #2 2m out of 361m completed. HRT: Excavation 31.1m completed. HM works: LoA issued to M/s GMW Private Ltd. on 18.04.18. M/s GMW has submitted the construction schedule. E&M works: Works awarded to M/s. Voith Hydro Pvt. Ltd. On 20.07.18.	-
10	Pakal Dul CVPPL 03.10.2006 4x250 = 1000 MW Broad Features: Dam – 167m High, Width-305m), CFRD, HRT- 2 nos. 7.2m dia 1000m long S.Shaft-16m dia 200m Height P.House- Underground (157mx20.20mx49m) TRT- 5.5m dia, 125m long. Cost: Original:8112.12 Latest: 8112.12 Contractors Civil & HM : Afcons – JAL - JV E&M : BHEL State Sector	J&K 2020-21 2023-24 (Aug, 23)	Infrastructural works: Excavation of MAT and adit to Powerhouse are in progress. Dam: Letter of Acceptance issued to M/s Jaiprakash Associates on 21.06.18. Power House(157mx20.20mx49m): Letter of Acceptance issued to M/s. AFCON-JP Associates JV on 21.02.18. E&M Package: Bids evaluated and are under consideration of the Board.	
11	Parnai JKSPDC 21.10.2013 3x12.5= 37.5 MW Broad Features: Barrage: 107m Long, 11.7m High HRT: D Shape, 9236m long, 3.2m dia Surge Shaft: 3.2m Dia Power House- Surface- 60x12x28 Cost: Original: 640.41	<u>J&K</u> <u>2017-18</u> 2021-22 (Mar '22)	The implementation of the project has been undertaken by awarding the EPC contract in favour of M/s. Patel Engg. Ltd. in 2013. Barrage:- Excavation 19129 cum out of total 82178cum completed. HRT (D-shaped, 3.2m diameter, 9.236km long):- 3434m out of 9236m excavation completed. Pressure shaft (1no. 2mdia, 1733mlong):- Excavation 11224cum out of 80,000cum completed. Surge shaft (3.2m dia.): 704cum excavation out of 14000cum completed.	Slow progress of works Land acquisition issues at Adit-I to HRT & Power House area.

SI. No.	Name of Project Executing Agency Date of CEA clearance / Approval Capacity (MW) Broad Features Cost (original/latest) In Rs. Crores.	State Comm. Sch. (original/ Now Ant.	Broad Present Status / Critical Area	Remarks/ Critical issues
	Latest Cost: 640.41 Contractors Civil: Patel & Alstom E&M: Andritz			
12	Lower Kalnai JKSPDC 16.08.2013 2x24= 48 MW Broad Features: Dam: 110m Span, 49m High HRT: D Shape, 3960m long, 4m dia Surge Shaft: 14m Dia Power House- 55x23.45x32.4 Cost: Original: 576.87 Latest 576.87 Contractors Civil: Coastal E&M: GE	J&K 2017-18 2022-23 (Subject to re-start of works)	EPC contract awarded to M/s. CPL in Sept., 2013. Diversion tunnel has been completed and river diversion made on 30.11.2016. Work on coffer dams has been started Dam:- Excavation work completed for right abutment of the dam bridge. Excavation of left abutment completed upto 50%. HRT:-Adit excavation is in progress. After suspending works in January, 2017, works resumed at site since 12 th April, 2017. Due to poor progress of the Contractor, JKSPDC has revoked the advance payment and the performance bank guarantee aggregating to Rs.79.21 Crores.	- Slow progress of works
13	Shahpurkandi Irrigation Deptt. &PSPCL 04.05.2011 3x33+3x33+1x8=206 MW Cost: Original: 1835.50 Latest 1835.50 (Power Component) Contractors Civil & HM : Soma – BUREYA JV E&M : BHEL	Punjab 2015-16 2021-22 (Nov.21)	Main Dam: 1286552 cum Excavation out of 1981500 cum and 89286 cum concreting out of 1135295 cum completed. Hydel Channel: 2696210 cum excavation out of 3900000 cum and 22153 cum concreting out of 42864 cum completed. Works of Dam stopped since 29.08.2014 due to inter-state dispute between states of J&K & Punjab on sharing of waters of river Ravi & tariff. An agreement was signed on 8.9.2018 between Chief Secretary, Govt. of Jammu & Kashmir and Chief Secretary, Govt. of Punjab. The Punjab Cabinet ratified the above agreement. Zero date of the project is 1st November, 2018 and the project would be completed in 3 years	
14	Uhl-III Beas Valley Power Corporation Ltd. (HPSEB) 19.09.02 / (TEC -2x50 MW) 3x33.3 = 100 MW (Revised vide HPSEB letter dt. 19.01.07. Broad Features: HRT-4.15m x 8.47 km S.Shaft- 13m x 57m Penstock- 3.4m x 1860m P.House- Surface Turbine- V. Francis Cost: Original: 431.56 Latest: 1281.52 Contractors Civil: Continental / Abir HM: PES E&M: BHEL	H.P. 2006-07 2019-20 (July 19)	All works completed. During Hydro Static pressure Test of Penstock some leakage was observed. Repair work is in progress. Project is Programmed to be commissioned by July, 2019.	
15	Sawra Kuddu H.P. Power Corpn. Ltd. Clearance: 10.11.2004 3x37= 111 MW Broad Features: Diversion Structure:	<u>H.P.</u> <u>2011-12</u> 2019-20 (Sept.,19)	Barrage: Excavation completed & concreting is under advance stage of completion. HRT: Excavation completed and 9200 m out of 10834 m overt lining completed. Steel Liner erection 60m out of 530m completed. Surge Shaft: Excavation & Lining completed.	

SI. No.	Name of Project Executing Agency Date of CEA clearance / Approval Capacity (MW) Broad Features Cost (original/latest) In Rs. Crores.	State Comm. Sch. (original/ Now Ant.	Broad Present Status / Critical Area	Remarks/ Critical issues
	10.45m high Piano Key Weir. HRT- D-Shaped, 5m dia, 11.145Km long. Power House- Under ground Turbine- 500 rpm VF. Switchyard: 220 Kv. Cost: Original: 558.53 Latest: 1181.90 Contractors Civil & HM: HCC / Patel E&M: Andritz		Pressure shaft: Excavation & lining completed. Power House: Excavation completed and concreting almost completed. TRT: lining completed. E&M: All units boxed up. Critical: HRT.	
16	Shongtong Karcham H.P. Power Corpn. Ltd. Clearance: 16.08.2012 3x150= 450 MW Broad Features: Intake Tunnel: 4 Nos. Horse shoe 6.4m dia 192 to 280m length HRT- Circular, 10.5m dia, 8096m long. Power House- Under ground Turbine- VF. Switchyard: 400 Kv. Cost: Original: 2807.83 Latest: 2807.83 Contractors Civil & HM: Patel E&M: Andritz	H.P. 2016-17 2024-25 (Apr '24)	River Diversion achieved on 10.02.2017. Barrage: Excavation under progress. HRT: Heading excavation of HRT 4.036km out of 7.712km completed. Surge shaft: 95m out of 100m pilot hole completed. Power House: 63% excavation of Power House completed. Works hampered in some portion of HRT due to re-location of Army ammunition depot. Issue is under resolution between Army, GoHP & HPPCL. Works are stalled since 18.04.2017 due to pending payment. Further, 125 out of 171 labour / workmen have been laid off by M/s. Patel Engg. Ltd w.e.f. 18.05.2017 to 21.07.2017. Work has now been resumed partially.	-Issues with Army authorities for shifting of ammunition depot Slow progress of works
17	Vyasi UJVNL 25.10.2011 (TEC) 2x60= 120 MW Broad Features: Dam: Conc. Gravity H- 86m L-207.2m HRT- Circular, 7m dia, 2.7Km long. Power House- Surface Turbine- VF. Switchyard: 220 Kv. Cost: Original: 936.23 Latest: 936.23 Contractors Civil: Gammon / MPCC E&M: BHEL	Uttarakhan d 2014-15 2019-20 (Mar '20)	Civil Works: Dam: Excavation completed. 2.26 Lakh cum out of 3.6 lakh cum of Concreting completed. Diversion Channel: Completed. Head Race Tunnel (2.7 Km): Excavation of HRT completed. 2506m Overt Lining and 1541m Invert Lining out of 2655m has been done. Pressure Shaft: 3649cum out of 5000cum Excavation completed. Surge Shaft: Excavation completed. Concreting-250cum out of 6626cum completed. Power House: 258500 cum out of 270,000cum Excavation completed.	-Dam and E&M works are Critical. -Local issues.
18	Koyna Left Bank PSS WRD, Mah. 20.02.2004 2x40 = 80 MW Broad Features: Water from the existing Shivaji Sagar Lake (Koyna reservoir) is to be utilized for generation. Intake Tunnel: Dia – 7.20 M	Maha rashtra 2014-15 2022-23 (Subject to re-start of works)	Civil Works: Excavation of intake structure 4781 cum out of 14105 cum and lining 2485 cum out of 3381 cum completed. Excavation of Switchyard completed. Excavation of Approach tunnel & Ventilation tunnel is in progress. Tail surge shaft: Excavation in soft strata completed. Excavation for inclined / vertical / lateral shafts in hard rock 6448 / 9223 cum completed. TRT: 364 / 24003 cum excavation completed. Machine Hall: Underground Excavation is under progress. 22600 cum excavation out of 55050 cum completed.	-Slow progress of works. -Funds constraints due to increase in Project cost. RCE under approval.

SI. No.	Name of Project Executing Agency Date of CEA clearance / Approval Capacity (MW) Broad Features Cost (original/latest) In Rs. Crores.	State Comm. Sch. (original/ Now Ant.	Broad Present Status / Critical Area	Remarks/ Critical issues
	Length – 235.5 M (including Lake tap) HRT: Dia – 7.20 M Length – 80 M Penstock – 2 nos , Dia – 2.9M Length – 10 M each P.House – Underground Turbine – Reversible Cost: Original: 245.02 Latest: 1494.94 Contractors Civil & HM: BT Patil – Malaxmi JV / Patel E&M: Litostroj Slovania & Koncar, Croatia		E&M works: The contract for details engineering manufacturing supply, supervision erection, testing commissioning and putting into commercial use of pump turbine, generator motor and associated equipments is signed with M/s IVRCL Ltd., Pune on 16.12.2010. Further TG set has been ordered as under: Turbine/Pump: M/s Litosroj Power, Slovenia (European Union) Generator/Motor: M/s Koncar Power, Plant & Electric Traction Engineering, Croatia (European Union). EOT Crane: Works awarded to M/s Pedvak Cranes Private Limited Hyderabad on 12.04.2013.	
19	Polavaram APGENCO / Irrigation Deptt., A.P. 21.07.2010/ 25.02.2009 12x80= 960 MW Cost: Original: 4956.39 Latest: 5338.95 (Power Component) Contractors Civil: Navyug HM: PES E&M: GE	Andhra Pradesh 2017-18 2021-23 (Mar '23)	Spillway, Earth cum Rockfill Dam, Power House Foundations Works awarded in March, 2013 to M/s. Transtroy- JSC EC UES JV. ECRF DAM: Earth work of 508.06 L.Cum /833.169L.Cum is completed. Diaphragm Wall concreting – completed. SPILLWAY: Excavation-838.80 L Cum out of 1115.59 L Cum completed. Concreting 9.60 L Cum out of 36.79 L cum completed. Gates: Radial Gate fabrication – 11010 MT completed out of 18000 MT (61.17%). POWER HOUSE: Earth work of 98.86 L Cum / 114 L.Cum is completed & embankment of 9.79 L.Cum / 10 L.Cum is completed. B) The LoA for works of Power House on turnkey basis was issued to M/s Navayuga Engineering company limited on 06.12.2017. The contract agreement was signed on 06.01.2018 and the zero date of the contract commenced from 06.01.2018. It is programmed to commission the first there (3) units within 46 month from zero date and the balance 9 units at an interval of 2 months thereafter.	
20	Pallivasal KSEB 2x30= 60 MW 31.01.2007 Broad Features: HRT: 3.50m X 3396m Surge Shaft: 7.0m X 49m Pressure Shaft: 2.50m X 1019.20m Penstock: 2.nos., 1161.20m each. Power House: Surface Turbine: Pelton S.Yard: 220kV – Single bus Cost: Original: 222.00 Latest: 550.00 Contractors Single Package(Except Intake & balance Tunneling works) ESSAR – DEC – CPPL JV-M/s Bumi-Zillion JV (for Intake works &	Kerala 2010-11 2021-22 (Dec '21)	Intake structure: Excavation — 28398/33492 cum completed. Leading channel of Water conductor system replaced by cut & cover/soil tunnel and accordingly intake is shifted. HRT: Excavation —2858/3330 m completed. Overt conc. 1634/3330 m completed. Invert Conc — 1637/3330 m completed. Surge Tank/Forebay: Exc.—7640/13400 cum. Conc.423/843 cum. Pressure Shaft: Excavation completed. Fabrication of steel liner completed and erection of 96/1096 m completed. Surface penstock: Excavation —109354/122600 cum. Concreting- 11641/12850 cum. Fabrication completed and 1147m out of 2036m erection completed. Power House: Excavation completed. Power House: Excavation completed. Tail race Channel (2 Nos.): Excavation & lining completed. E&M Works: 75% supply completed. Erection yet to start.	- Poor GeologyContractual IssuesWorks stopped by the civil contractor from 22.07.2015. After resuming the work on 11.04.2017, the contractor stopped work w.e.f. 10.04.2018 demanding an enhanced claim. The Board has served a termination notice on 13.09.2018 at the risk and cost of the contractor. The contractor has filed a writ petition in the Hon'ble High Court of Kerala challenging the termination order and the court has issued an interim stay order on enforcement of termination order and the case is pending in

SI. No.	Name of Project Executing Agency Date of CEA clearance / Approval Capacity (MW) Broad Features Cost (original/latest) In Rs. Crores.	State Comm. Sch. (original/ Now Ant.	Broad Present Status / Critical Area	Remarks/ Critical issues
	balance Tunneling works)			the Hon'ble High Court. Retendering of the balance works of Face-II have been accorded to M/s. Zillion JV on 05.01.2018. Work is in progress.
21	Thottiyar KSEB 1x30 + 1x10= 40 MW 05.06.2008 Broad Features: Weir: 222m Long 11 blocks 7.5m height Tunnel: Circular 2.6m dia 199m long. Power House: Surface Turbine: Vertical Pelton Cost: Original: 136.79 Latest: 195.55 Contractors Civil & HM: PRIL- Sri Sarvana Industries	Kerala 2012-13 2020-21 (Dec. '20)	Civil Works: Weir: 3340 cum excavation out of total 10200 cum and 2317 Cum concreting out of 10928 Cum completed. Approach Channel & Intake: 3184 cum out of 9584 cum done. Power Tunnel: Excavation completed. Power House, switchyard & allied works: 31390 cum excavation out of 43690 cum and 2658 cum concreting out of 16209 m done. Critical – The progress of works badly affected due the heavy rain and flood in the month of August,18. Machineries stored in the sheds and open yard at lower Periyar HEP yard have got flooded and damaged. The work of lifting and rearranging the submerged machineries from the slit and mud completed.	-Works are stand still since 2015 due to Contractual Issues. Accordingly the contractor put forwarded a proposal for foreclosure of the project due to their financial stringency. -Civil & HM works was re-awarded to the L1 bidder- M/s PRIL- Sri Sarvana Industries Pvt. Ltd. on 05.01.2018. Tendering process for balance Electrical works under process.
22	Kundah Pumped storage Phase-I TANGEDCO 1x125= 125 MW Cost: Original: 488.48 Latest: 989.80 Contractors Civil & HM: Patel / Kundah PSP	<u>Tamil Nadu</u> <u>2022-23</u> 2022-23	Civil & HM Works: LOI issued to M/s Patel Engg. Ltd. for Package-I & M/s Kundah PSP Consortium for Package-II on 15-02-2018. Excavation of MAT and Adits are under progress. HRT portal development under progress. E&M works: Award of works is under progress.	
	Private Sector			
23	Ratle Ratle Hydro Electric Project Pvt. Ltd. 19.12.2012 4x205+1x30= 850 MW Broad Features: Dam Height-133m Length-194.8m Spillway-Radia Gate-(5) Size-10.75x1420 m Diversion Tunnel:2 Nos., Circular (Right back) Pressure Tunnel:11m dia each. Pressure Shaft: 6.6 m each steel lined.	J&K 2017-18 2023-24 (Subject to re-start of works)	EPC Contract for Civil & HM works awarded to M/s GVK Projects & Technical Services Limited on 04.07.2013. The infrastructure works of Road & Bridges was under progress and erection of upstream Bridge completed & downstream Bridge was in progress. Works have been suspended at Project site due to frequent local disturbances since 11.07.2014. Power Development Department, GoJK have been requested to resolve the various critical issues including 1) resolving of disturbance at site 2) restoration of congenial atmosphere and 3) IWT issues for resumption of works at site. Excavation of DT1 (298m out of 472m) & DT2 (192m out of 552m) completed. Govt. of J&K, PDD have terminated PPA on 09.02.2017 and directed JKSPDC to take over the project.	Presently works are under hold.Local Issues
	P.House-Underground Turbine- Francis Average Gross Head- 100.39m Addl. Unit(30MW) Housed in Main P.H. Cavity) Rated Head-98.9m Cost: Original: 5517.02		The State Govt. has decided to develop the project through JKSPDC. The matter is now pending adjudication before the Arbitration Tribunal constituted by the Hon'ble High court of J&K State in terms of the PPA. JKSPDC is exploring a Central PSU as JV partner for the Project.	

SI. No.	Name of Project Executing Agency Date of CEA clearance / Approval Capacity (MW) Broad Features Cost (original/latest) In Rs. Crores.	State Comm. Sch. (original/ Now Ant.	Broad Present Status / Critical Area	Remarks/ Critical issues
	Latest 6275.00 (09/2013) <u>Contractors</u> Civil & HM : GVK E&M : Alstom			
24	Sorang Himachal Sorang Power corporation Ltd. June, 2006/ 2x50= 100 MW Broad Features: HRT- 1.5 km Trench Weir-59 m P.House- underground Turbine- Pelton Gross Head-626 m SWYD- 11/400 kV (GIS) Cost: Original: 586.00 Latest: 586.00 Contractors Civil & HM: NCC – Maytas – SS JV E&M: Voith Siemens	H.P. 2011-12 2019-20 (Dec.,19)	All Civil Works completed. Both the units are boxed up. During the filling of water conductor system in 1st week of Nov., 2013, leakage occurred in penstock due to cracks. Rectification work completed in April, 2015. Unit #1 synchronized with grid on 30.10.2015, however, could not be commissioned due to non-availability of rated discharge. On 18-11-2015 when Unit # 2 was under trial run, there was rupture in the surface penstock pipe. The incidence caused loss of lives and property. The compensation package and funds for repair of penstocks pipe is being worked out with the bankers.	- Repair of penstock work -Project presently stalled -Funds constraints with developer -Works Re-started.
25	Tangnu Romai-I M/s Tangnu Romai Power generation 2x22= 44 MW 30.11.2007 (TEC by HPSEB) Broad Features: Barrage at EL ± 2555 m HRT-3.1m dia & 7.220 km length Surge Shaft- 5m dia, Top Level 2570 m & Bottom Level 2570 m & Bottom Level 2520 m Penstock- 2 m dia & 609.3 m length P.House- Surface Turbine – Vertical Francis Cost: Original: 255.00 Latest: 641.89 Contractors Civil & HM: Sai Urja E&M: Andritz	H.P. 2014-15 2021-22 (Subject to re-start of works)	Civil works awarded on 14.06.2010 to M/s Sai Urja Hydel Project (P) Ltd. Barrage and Diversion Cannel: 26211 cum out of 93800 cum excavation completed. Desilting Chambers & SFTPC: Excavation completed. SFT excavation 420 / 450.66 m completed. HRT: 2826m out of 6300m excavation completed. Power House, Switchyard & Misc.: 60275 m³ out of 72000 m³ excavation completed. In February-2015, due to land slide the steel bridge on Pabbar River, connecting Project components has been completely damaged. The restoration works are completed.	 Slow progress of works HRT critical, poor geology. Works are stalled due to finance issues since Jan, 2015. Developer have initiated the sale of the Project and are in the process of negotiating with Potential Buyers.
26	Bajoli Holi M/s GMR Bajoli Holi Hydro Power Pvt. Limited 31.12.2011 3x60= 180 MW Broad Features Dam Height-66 M Dam Length-178 M Desilting Chamber- 2 Nos. 240 Mx14.5 MX 10.8 M HRT- Length-15.538 Km., 5.6 M dia	H.P. 2018-19 2019-20 (Sep.,19)	Civil Works: 75% works completed. Dam: Excavation completed. 1,21,216 cum out of 2,10,000 cum concreting completed. HRT: 14.814km excavation out of 16km completed. Surge Shaft: Excavation completed. Pressure shaft: Excavation completed. Lining-2117cum out of 20500 cum completed. Powerhouse: Excavation completed. 36271cum out of 49720cum concreting done. HM Works: 50% works completed. E&M Works: 67% works completed.	-Slow progress of works -Poor approach roads -Power evacuation system is critical.

	P.H. –Surface Cost: Original 1696.93			
	Latest 2205.00 Contractors Civil & HM : Gammon E&M : Alstom			
27	Tidong-I M/s Statkraft India Pvt. Ltd. 2x50 = 100 MW 28.07.2006 Broad Features: HRT-D-3.5m L- 8461 m P.H. Surface Turbine - Vertical Pelton Cost: Original 543.15 Latest 1286.27 Contractors Civil & HM : SCL Infratech / Himalaya E&M : Alstom	H.P. 2013-14 2021-22 (Oct. 21)	Barrage & River Diversion Works: Common Excavation completed and 71700.84/73409.00 open cut rock excavation completed. 32349 cum out of 37647 cum concreting done. Head Regulator & Desilting arrangement: Common excavation completed. 9763 cum open cut rock excavation out of 10,000 cum completed. HRT (8526m): Excavation completed and 1879m lining completed. Surge Shaft: Excavation completed. Pressure Shaft: Excavation completed. Power house and Tail race channel- 87709 cum out of 92500 cum excavation completed. 11237 cum out of 16156 cum concreting completed. M/s Statkraft India Pvt Ltd has acquired the 100% equity of the project on 04.09.2018 and remobilization of manpower on the project is in progress. Presently project is scheduled to be commissioned by October 2021.	 Slow progress of works. Transmission Line critical.
28	Phata Byung M/s Lanco 06.10.2008 2x38 MW = 76 MW Broad Features: Dam – 26m high HRT- 3.2 m dia & 9.38 km length Turbine – Frances Cost: Original: 520.00 Latest : 1225.53 Contractors Civil : Lanco HM : Cimmco E&M : Alstom	Uttara khand 2012-13 2021-22 (Subject to re-start of works)	Dam concreting: 17800/18000 cum concreting completed. P.H.: Excavation completed & Concreting in progress. HRT: Excavation almost completed. 1400 m Lining has been completed. Excavation and lining of Intake-I & Intake-II completed. Pressure shaft: Excavation completed & lining is under progress. TRT: Excacation 178/235m completed. E&M Works: Pit liner erection of units completed. EOT Crane installed and Commissioned.	 Works severely affected due to flash floods in June, 2013. Works are stalled since July, 2017 due to Funds constraints with the developer
29	Singoli Bhatwari M/s L&T 11.07.2008 3x33 MW = 99 MW Broad Features: Barrage-FRL 1017 m, MDDL 1009 m, Barrage Top 1020m HRT- 4.65m dia & 11.870m length Surge Shaft-10 m dia & 102.85 m length Pressure Shaft-One, 3.80m dia & 358m length Penstock- 3 Nos., 2.20 m dia & 34m, 42m, 48m long. P. House-Surface Turbine-Vertical Francis TRT- Open Channel, 650m length	Uttara khand 2012-13 2019-20 (Jun,19)	River diversion – completed. Dam & Dykes/Barrage: Excavation almost completed and concreting 65039 / 70220 cum completed. HRT: Excavation completed Overt Concrete Lining 5373m / 11257m completed. Invert Lining 5373m / 11257m completed. Pressure Shaft: Excavation completed. PH: Excavation completed & concreting 28009/ 29959cum completed. Surge Tank: Excavation completed. 4113.93cum out of 5349cum concreting completed. E&M Works: Erection of spiral casing of Unit#1 is in progress. Draft tube erection and EOT crane Erection & Load testing completed.	 Works severely affected due to flash floods in June, 2013. HRT Critical

SI. No.	Name of Project Executing Agency Date of CEA clearance / Approval Capacity (MW) Broad Features Cost (original/latest) In Rs. Crores.	State Comm. Sch. (original/ Now Ant.	Broad Present Status / Critical Area	Remarks/ Critical issues
	Cost: Original: 666.47 Latest:1694.00(PL-2018) Contractors Civil: L&T HM: General Mechanical Works E&M: Voith			
30	Maheshwar, SMHPCL 30 12 96/ 29.9.2006 (FC) 10x40= 400 MW Broad Features: Dam-35m High, concrete gravity P.Shaft-10x7.82m x 52m P.House - Surface Turbine- Kaplan Cost: Original: 1569.27 Latest: 8121.00 Contractors Civil & HM : Sew E&M : BHEL	M. P. 2001-02 2020-21 (Subject to re-start of works)	Civil & HM Works: All major civil works completed. All 27 nos radial gates commissioned. Unit Erection: Unit-10: Initial spinning achieved on 14.10.2011. Unit-9 & 8: Ready for spinning. Unit-7: Guide apparatus trial assembly in progress. Unit-6: Erection of turbine embedded parts & foundation parts completed. Unit-5 to 1: Erection of units is in initial stages. Works suspended since Nov-11 due to cash flow problem with developer. A high level committee under the chairmanship of Additional Chief Secretary(Finance) GoMP, was formed on 16th Oct, 2014 to find ways to complete the project. The committee has submitted its report on 2.5.2015. The committee has recommended three scenarios for commissioning the Maheshwar Project. Under the first scenario, another attempt to complete the project with the present private developer has been envisaged. Timeline for first Scenario has elapsed (2nd August 2015) without the promoter complying with its requirements. As per second scenario, Lenders as Govt. Companies (PFC as lead lender) have acquired majority equity i.e. 51% in the SMHPCL w.e.f. 1st June, 2016. National Company Law Tribunal (NCLT), Ahmedabad inter-alia declaring shareholding of lenders bad in law. Against the adverse order of NCLT, appeal has been filed in National Company Law Appellate Tribunal (NCLAT), New Delhi. NCLAT passed the order on 12-03-2018 against the share holding of lenders. NCLAT in the order also mentioned that Central Govt. may also as a part of investigation, direct, at the cost of the company, forensic audit of the company under supervision of the official of CAG at least since 2005 if not earlier. PFC has filed an application in NCLT Ahmedabad on 16th February 2018 to start Corporate Insolvency Resolution Professional (CIRP) under Insolvency and Bankruptcy Code(IBC). The way forward is now dependent on the outcome of the petition filed by PFC in NCLAT seeking resolution under IBC and also on the forensic audit by CAG.	 Completion of R&R works and E&M works. Works held up due to Fund constraints with developer. Sub-Judice in NCLT.
31	Teesta-VI LANCO 27.12.2006 4x125= 500 MW Broad Features: Barrage: 34.27m high HRT- 2nos,13.7km long Pressure shaft: 4nos. 5.4m dia. 130m av length, TRT: 4nos 250m av length, 8.5m dia. PH- Under ground Turbine- Francis	Sikkim 2012-13 2021-22 (Subject to re-start of works)	Barrage and Desilting: Excavation completed & concreting 98% of 380003 cum completed. HRT: Heading excavation 10650m and benching excavation 4270 m out of total 27505 m completed. Overt lining 1550 m completed. Surge Tank: Excavation completed & concreting under progress. Pressure Shaft: Underground excavation of 4 no. pressure shaft completed, lining of one no. pressure shaft completed, balance lining under progress. HM works: 2 nos. radial gates erection in bay 1&2 completed. Erection of 1st stage embedded parts of radial gates in bay 3&4 under progress. Power House: Excavation completed & conc. 21945 /	 Works stalled since April, 2014 due to financial crunch with the developer. NHPC emerged as H1 bidder during NCLT bidding process.

SI. No.	Name of Project Executing Agency Date of CEA clearance / Approval Capacity (MW) Broad Features Cost (original/latest) In Rs. Crores.	State Comm. Sch. (original/ Now Ant.	Broad Present Status / Critical Area	Remarks/ Critical issues
	Cost: Original: 3283.08 Latest: 7542.00 Contractors Civil & HM: Lanco E&M: Alstom		44578 cum completed. Concreting to Draft Tube Liners for all the 4 nos. Units completed. Erection of spiral casing of Unit #1 completed. Transformer Cavern: Excavation completed & concreting 2539/7101 cum completed. TRT: Excavation & Lining almost completed.	
32	Rangit-IV Jal Power corp. Ltd. 06.07.2007 3x40= 120 MW Broad Features: Dam: Concrte 44m high .HRT: D- 6.4m L- 6.5km Power House: Surface Turbine: Francis Cost: Original:726.17 Latest: 1692.60 Contractors Civil: Coastal HM: Texmacho E&M: Andritz	Sikkim 2011-12 2021-22 (Subject to re-start of works)	Dam & Intake works: Excavation 409184 / 492775 cum completed and concreting 61045 cum out of 173229 cum completed. Excavation of road diversion tunnel has been completed. HRT: Excavation in progress and 3794 m out of 6488 m completed. Surge Shaft: Excavation has been completed & concreting yet to start. Pressure Shaft: Excavation of Horizontal Pressure Shaft completed. Vertical Pressure Shaft 60.5 m out of 84.7m completed. Power House: Excavation in Power House completed. Concreting 8565 cum out of 19900 cum completed. Desilting chamber: Excavation 2143 m out of 3360 m completed.	Financial crunch with the developer. Work held up since Oct, 2013 due to fund constraints. High Power Hydro Sub Committee (HPC), Govt. of Sikkim has taken a meeting on 20.04.2017 wherein they have agreed to enhance their equity to 51% and asked Lenders, i.e. PFC to submit their proposal for making the tariff viable by giving incentives viz reducing rate of Interest, increasing payback period of loan etc so that the project work can be started early and balance works ca be completed in 3.5 years from revival of project.
33	Bhasmey Gati Infrastructure 2x25.5= 51 MW Broad Features: Dam-33.2m High, Symmetrical gravity HRT-5.3m dia &5.132 km length, Circular. Surge Shaft- 89.8m Hight & 14m dia. P.House-Outdoor Turbine-VF TRT-2 Nos, L- 50m Swityard-132/11 KV Cost: Original: 408.50 Latest: 690.30 Contractors Civil: Simplex E&M: Voith	Sikkim 2012-13 2021-22 (Subject to re-start of works)	Project is in initial stage of construction. River diversion achieved. Barrage: 61555cum/194600cum excavation completed. HRT: 1670m/4460m excavation completed. PH: 136105 cum/185937cum excavation completed. Surge Shaft: 8567cum / 22000cum Surface excavation completed.	- Slow progress of works - Works stalled since Sept., 2016 due to paucity of funds.
34	Rangit-II Sikkim Hydro Power Limited 10.02.2010 2x33= 66 MW Broad Features: Dam-47m High, Concrete Gravity HRT-3.9m dia &4.745 km length,	Sikkim 2015-16 2020-21 (Subject to re-start of works)	EPC contract awarded to M/s Coastal in February, 2012. Diversion Tunnel: River diversion through diversion tunnel has been achieved. Dam: Excavation 53100cum out of 85000cum completed. HRT: Excavation 623m out of 4745m completed. Surge Shaft: Excavation completed. Concreting 37/1667 cum done. Pressure shaft: Excavation of pressure shaft I - 25m out of 128m and pressure shaft II - 154m out of 377m completed	Works are stalled due to non releasing of funds by lenders because of Power evacuation and land acquisition issues. Works restarted. A meeting with financers were held on 23.09.2016 for release of funds. The developer was asked to

SI. No.	Name of Project Executing Agency Date of CEA clearance / Approval Capacity (MW) Broad Features Cost (original/latest) In Rs. Crores.	State Comm. Sch. (original/ Now Ant.	Broad Present Status / Critical Area	Remarks/ Critical issues
	Surge Shaft- 65.5m High & 10m dia. Underground Pressure Shaft: 1.7 m dia & 2.5 km length. P.House-Outdoor Turbine- Pelton Vertical Swityard- GIS, 132/11KV Cost: Original: 496.44 Latest: 496.44 Contractors Civil & HM: Coastal E&M: Gammon		Power House: Excavation of surface power house is being taken up.	submit certain document for release of funds. Works are stalled since December, 2017 due to funds constraints with developer.
35	Rongnichu Madhya Bharat Power Corporation Ltd. 01.10.2008 2x48= 96 MW Cost: Original: 491.32 Latest: 1187.00 Contractors Civil & HM: Sew E&M: Voith	<u>Sikkim</u> 2014-15 2020-21 (Sep. '20)	The civil works have been re-awarded to M/s Moshvaraya Infrastructure Ltd. and E&M works to M/s Litosroj Power, Slovania & CG Electric system, Hungary. Barrage: Excavation completed & 71255 out of 71670 cum concreting completed. HRT: Excavation completed and concreting 5050cum out of 14115.56cum completed. Surge shaft: 49m excavation out of 88m completed. Pressure Shaft: 97% Civil works LHPS & 48% Civil works of VPS completed. Power House: Excavation completed. 15482cum out of 24644 cum Concreting has been completed. E&M works: EOT Crane works completed	- Land acquisition. - Poor geology.
36	Panan Himagiri Hydro Energy Pvt. Ltd. 07.03.2011 4x75= 300 MW Broad Features: Dam-115m from deepest foundation level Desilting Chambers: Underground, 2 Size (14Lx22Wx2.5H) HRT- modified horse shoe, 6 m dia & 9549m length, Surge Shaft- 102 m High & 15m dia. Pressure Shaft: 2/4, 3.4/2.4m dia, 707.4 m-Height P.House-Surface Turbine-Vertical Francis Cost: Original: 1833.05 Latest: 2516.00 Contractors Civil: Essar	Sikkim 2018-19 2022-23 (Subject to re- start of works)	Civil works awarded on 22.02.2014. Infrastructural works and geological investigations are in progress. Starting of civil construction works was earlier held up for want of the National Board of Wild Life (NBWL) clearance. NBWL clearance obtained in December, 2015. However, there is a case challenging the Eco-Sensitive zone notification of MoEF & Climate Change in NGT. The case is disposed on 21.8.2017. The developer applied for issuance of clearance from Forest, Environment & Wild Life Management Dept., Govt. of Sikkim.	-Works stalled for want of NoC from NWLB
37	Gongri Dirang Energy Pvt. Ltd. 04.02.13 2x72= 144 MW Broad Features: Barrage-H-29m, L- 216.5m MDDL- EL 1447m Spillway-2nos.	Ar. Pradesh 2016-17 2022-23 (Subject to re-start of	EPC contract for all works awarded to Patel Engineering Ltd., Mumbai on 22-11-2011. TEC accorded on 04-02-2013 & Financial closure achieved on 15-02-13. The EPC contract for E&M works has been awarded to M/s. Andritz Hydro Pvt. Ltd. Consent to establish from State Pollution Control Board was issued on 19-05-2014. Barrage: 23400cum excavation out of 1.185 Lakh cum completed.	-Works awarded on 22.11.2011. However, consent to establish from SPCB was issued on 19.05.2014 -Works stopped since October, 2016 due to funds constraints with developer.

SI. No.	Name of Project Executing Agency Date of CEA clearance / Approval Capacity (MW) Broad Features Cost (original/latest) In Rs. Crores.	State Comm. Sch. (original/ Now Ant.	Broad Present Status / Critical Area	Remarks/ Critical issues
	Radial Gates; 2 Nos. 10.5m x 13m Intake: EL1438m Desilting Chambers: 2 nos. (260Lx13Wx16H) HRT- modified horse shoe, 5.8 m dia & 7137m length, Surge Shaft- 92 m High & 13m dia. Pressure Shaft: 4.4m dia, 647.26m length bifurcating into 3.1m dia & 28.51m & 34.5m length P.House-Surface Turbine- Vertical Francis Cost: Original: 1436.27 Latest: 1436.27 Contractors Civil & HM: Patel E&M: Andritz	works)	Power House & Switchyard: Open Excavation 68500cum out of 2.15 Lakh cum completed. Construction work stalled since October, 2016 due to funds constraints with developer. State Govt. terminated the agreement with developer for execution of project.	-State Govt. terminated the contract with developer for execution of project.

<u>Grand Total: 37 nos. – 12,178.5 MW</u>

Status of Under Execution Hydro Electric Projects in Bhutan

<u> </u>	Name of Business (O	I	T
	Name of Project / Capacity(MW)		
NO.	/Executing Agency/Date of CEA	Amond of marks	Duned Dune and Otation
	clearance / Approval / Broad	Award of works	Broad Present Status
	Features/Commissioning		
	Schedule Punatsangchhu-l	Civil Works:	Dam: Excavation 69.913 lac cum out of 71.177
1.	6x200=1200 MW	Package-I: L&T Ltd. on	lac cum is completed. Concreting yet to be
	PHPA, Bhutan	27.03.2009	taken.
	Date of TEA: 27.07.2007	Package-II: Gammon India	Excavation of dam pit was hampered due to
	Broad Features :	Ltd on 27.03.2009	movement & subsidence at right bank hill.
	Dam – 136m High, 279.2m long,	Package-III: HCC Itd.	Desilting Chamber: Excavation & concreting
	Concrete gravity (RCC)	27.03.09	completed.
	HRT- 10m x 8.948 km	E&M Main Works:	HRT: excavation and lining completed.
	Pressure Shaft: Two nos.	Package-I : BHEL Ltd. on	Surge Shaft: Boring & Lining completed.
	6.0mx482.20m each	04.02.2010	Pressure shaft: 98.47% works completed.
	Surge Shaft: 24.5mx128.5m	Package-II: BHEL Ltd. on	Power House: Excavation, Construction of
	TRT: 10.0m x1182.20m	27.02.2012	Service Bay and Construction-I at D/T level
	P.House-Underground	Package-III:Hyosung	completed. Construction-II at Auxiliary Bay
	Turbine- Vertical Francis	Corporation on 28.02.2012	Level 6613 cumec out of 9310 cumec
	SWYD- 400 kV	Package-IV: SudkabelGmbh	completed.
	Commissioning Schedule: Nov'	on 27.05.2011	TRT: excavation and overt lining completed.
	2016	Package-V: Schneida	E&M works: Stator of unit-I, unit-II lowered in
	Anticipated commissioning	Electric Ltd. on 21.11.2013.	Barrel. MIV of unit-II lowered. Runner for Unit-I
	schedule : 2022-23	Transmission Works:	lowered & for Unit-II in progress.
		Joyti Structures & Gammon	Critical:
		(India) JV on 12.08.2010	Movement & subsidence at right bank hill.
		(Ammended on 10.6.2013)	Completion of dam works.
2.	Punatsangchhu-II	Civil Works:	Dam : Excavation completed. Adverse
	6x170=1020 MW	Package- CI : JP Associate	geological situation faced at the left bank of the
	PHPA, Bhutan	Ltd. on 25.07.2011	dam. Conc. 4.53 lac cum completed out of 8.6
	Date of TEA: 30.04.2010	Package-CII: Gammon India	lac cum.
	Broad Features :	Ltd on 25.07.2011	HRT: heading excavation completed. Benching
	Dam – 86m High, 213.5m long,	Package-CIII: JP Associate	excavation 6252 m out of 6314m completed.
	concrete gravity	Ltd. on 25.07.2011	Overt lining 5423m and Invert lining 1078.81 m
	HRT- 11m x 8.585 km	E&M Main Works:	completed out of 6314 m.
	Pressure Shaft: 3 nos. 5.5mx997m each	Package-I: BHEL Ltd. on 18.07.2012	Surge Shaft: Excavation & Lining (Overt) completed.
			•
	Surge Shaft:31 m x137m TRT: 11.0m x3163m	Package-II: BHEL Ltd. on 7.05.2013	Pressure Shaft: Excavation Completed. Top, Horizontal and Vertical portion Liner completed.
	P.House-Underground	Package-III: Hyosung	1327m out of 1454m steel lines erected in
	Turbine- Vertical Francis	Corporation on 7.05.2013	horizontal portion.
	SWYD- 400 kV	Package-IV:LS Cables &	Power House: Machine hall excavation
	Commissioning Schedule: June'	System Ltd. on 7.05.2013	Completed. Erection of Draft tube liners for Unit
	2017	Transmission Works:	#2 & #3 is completed, and for Unit #1, #4, #6 are
	Anticipated commissioning	Bhutan Power Corp.Ltd	in progress.
	schedule: 2021-22	on 21.03.2013 (on deposit	6. 29. 222.
	-	work basis)	Transformer Hall excavation completed.
			Excavation of Down Surge Chamber Gallery
			completed (60%).
			Completed (00 /0).
			On 02-03 March,2016, massive rock fall from
			On 02-03 March,2016, massive rock fall from

	Name of Project / Capacity(MW) /Executing Agency/Date of CEA clearance / Approval / Broad Features/Commissioning Schedule	Award of works	Broad Present Status
			face-III also completed.
			Critical: - Restoration & completion of downstream Surge gallery works.
3.	Mangdechhu HEP 4x180=720 MW MHPA, Bhutan Date of Approval:: 30.04.2010 Broad Features: Dam – 114m High, 141.28m long, Concrete gravity HRT- 6.5m x 13.561 km Pressure Shaft: Two nos. 3.5mx1856m each Surge Shaft:13.5 m x152.0m TRT: 8.0m x1295m Power.House-Underground Turbine- Pelton Vertical axis SWYD- 400 kV Commissioning Schedule: Sep'17 Anticipated commissioning schedule: 2018-19	Civil Works: Package-I: JP Associate Ltd. on 20.03.2012 Package-II: Gammon India Ltd on 20.03.2012 Package-III:JP Associate Ltd. on 20.03.2012 H&M Works: Package-IV: PES Engg.Pvt.Ltd. on 20.03.2012 E&M Works: Package-I: BHEL Ltd. On 07.01.2013 Package-II: Alstom T&D India Ltd. on 20.03.14 Package III: M/s Hyosung Corp. South Korea on 22.04.15 Package IV: M/s LS Cable & Systems Ltd., South Korea on 22.04.2015 Transmission works: Kalpataru Power Trans Ltd. on 1.01.2013	All major works completed. Pre-Commissioning activities are in progress. Critical: Power Evacuation System (India side).

Chapter 7

Financial Status of Under Construction H.E.P. Figures in Crores									
	Name of project (State)	Capacity (MW)	Benefits (MW)	Sancd. Cost (PL)	Latest/ Ant. Cost (PL)	Total Expend. upto Mar,16	Total Expend. upto Mar,17	Total Expend. upto Mar,18	Total Expend. Up to Month
	Commissioned during 2018-19 (as on 30.06.2018)								
1	Central Sector Pare (NEEPCO) Ar. Pr.	2x55	110	573.99 (06/07)	1337.76 (01/16)	1160.87	1362.80	1621.18 (Mar-18)	1633.22 (Apr-18)
To	al Commissioned in Central	Sector:	110					((, 4,)
	State Sector								
2 *P	Pulichintala (TSGENCO)	4x30	30	380.00	563.49	425.30	455.99	483.94	494.94
-	Telangana	0		(2006-07)				(Feb-18)	(Jul-18)
	otal Commissioned in State		30						
11	otal Commissioned during 2 <u>Under Execution</u> <u>Central Sector</u>	1016-19:	140						
1	Pakal Dul (CVPPL) J&K	4x250	1000.00	8112.12 (03/2013)	8112.12 (03/2013)	-	887.22	993.93	1008.81 (Dec-18)
2	Parbati -II(NHPC) H.P.	4x200	800	3919.59 (12/2001)	8398.76 (03/2015)	5557.21	6176.84	6670.12	7145.69 (Dec-18)
3	Tehri PSP (THDC), Uttarakhand	4x250	1000	1657.60 (12/05)	4401.90 (01/17)	1706.72	2189.76	2540.27	2692.27 (Dec-18)
4	Tapovan Vishnugad (NTPC Uttarakhand	4x130	520	2978.48 (03/2004)	3846.30 (01/2014)	2788.00	3133.00	3521.00	3690.33 (Oct.18)
5	Lata Tapovan(NTPC) Uttarakhand	3x57	171	1527.00 (07/2012)	1801.07 (07/2012)	143.00	146.00	148.00	151.63 (Oct.18)
6	Vishnugad Pipalkoti (THDC) Uttarakhand	4x111	444	2491.58 (3/08)	3789.61 (05/17)	824.04	1148.27	1393.66	1592.11 (Dec-18)
7	Ramam-III (NTPC) West Bengal	3x40	120	1381.84	1592.34	174.00	260.00	322.00	376.58 (Oct-18)
8	Subansiri Lower (NHPC) Ar. Pradesh/Assam	8x250	2000	6285 (12/2002)	18064 (04/15)	8368	9158.79	9966.92	10421.62 (Dec-18)
9	Kameng (NEEPCO) Ar. Pradesh	4x150	600	2496.90 (03/04)	6179.96 (03/2015)	4574.80	5563.86	6424.41	6881.48 (Dec-18)
10	Naitwar Mori (SJVN) Uttarakhand	2x30	60	648.33 (10/2016)	648.33 (10/2016)		-	100.37	148.40 (Dec-18)
	Sub Total: Central Sector		6715.00						34108.92
	State Sector						405.00		
	Parnai J&K	3x12.5	37.50	640	640		105.83	136.50	348.74 (Sept.18)
	Lower Kalnai J&K	2x24	48	577	576.87	51.63	76.38	87.94 (Dec-17)	87.94 (Dec-17)
	Uhl-III H.P.	3x33.33	100	431.56 (09/02)	1281.52 (12/12)	1259.29	1348.40	1459.21 (Feb-18)	1571.36 (Aug-18)
14	Sawara Kuddu H.P.	3x37	111	558.53 (03/03)	1181.9 (03/12)	1028.62	1154.72	1232.00	1290.77 (Dec-18)
	Shontong Karcham H.P.	3x150	450	2807.83	3316.35	451.19	529.31	657.56	713.24 (Dec-18)
16	Vyasi Uttarakhand	2x60	120	936.23 (2010-02)	936.23	183.93	292.96	430.67	736.51 (Dec-18)

Finar	icial Status of Un	der Constr	uction H.I	Ē.P.		Figures in	Crores	
SI. Name of proje No. (State)	ct Capacity (MW)	(MW)	Sancd. Cost (PL)	Latest/ Ant. Cost (PL)	Total Expend. upto Mar,16	Total Expend. upto Mar,17	Total Expend. upto Mar,18	Total Expend. Up to Month
17 Chahnurkandi	3x33+3x3	3 206	2206		wai, io	602.00	wai, io	WOITH
17 Shahpurkandi	+1x8	206	2286	2715.70			650.00	662.00
Punjab	k PSS 2x40	80				224 50	(Mar-18)	(Aug-18)
18 Koyna Left ban Maharashtra	K PSS 2X40	00	245.02	691.95	188.62	334.59	334.59 (Mar-17)	334.59 (Mar-17)
19 Indrasagar Pola	avaram (PPA 12x80	960	3013.68	5338.95		125.00	608.74	758.18
Andhra Prades	h		(2011)	(2017)				(oct-18)
20 Pallivasal (KSE	(B) 2x30	60	283.19	550	183.70	248.04	259.35	267.54
Kerala			(1999)	(2018)			(Feb-18)	(Dec-18)
21 Thottiyar (KSE	B) 1x30 + 1x10	40	145.47	280	91.55	96.02	96.02	99.22
Kerala			(1999)	(2018)				(Dec-18)
22 Kundah Pump	_	125.00	488	989.80		118.09	136.74	211.32
Tamil Nadu / (•		2007-08	2014-15				(Dec-18)
Sub-total: Stat	e Sector	2337.50						7081.41
Private Sector	4x205 +							
23 Ratle	1x30	850	5517.02	6257.00	1451.00		1451.00	1451.00
J&K				(09/2013)			(Mar-16)	(Mar-18)
24 Sorang	2x50	100	586.00	586.00			1380	1380.00
H.P.			(2006)	(2006)			(Jun-17)	(Jun-17)
25 Tidong-I	2x50	100	543.15	1286.27			727.57	727.57
H.P.			(08/05)	(01/17)			(Mar-18)	(Mar-18)
26 Tangnu Romai-	- I 2x22	44	255.00	641.89			329.36	329.36
H.P.			(2006)	(01/17)			(Mar-18)	(Mar-18)
27 Bajoli Holi H.P.	3x60	180	1696.93	2205.00	897.00	1153.00 (Dec-16)	1740.00 (Mar-18)	2092.00 (Dec-18)
28 Phata Byung	2x38	76	520.00	1225.53	818.49	897.35	1135.00	1135.00
Uttarakhand			(2007)		(Jul-16)	(Jan-17)	(Dec-17)	(Dec-17)
29 Singoli Bhatwa	ri 3x33	99	666.47	1694.00	848.53	956.22	1474.00	1670.00
Uttarakhand			(2008)					(Dec-18)
30 Maheshwar	10x40	400	1569.27	8121.00			3135	5443
M.P.			(96-97)				(Mar-15)	(Sept.18)
31 Teesta St. VI Sikkim	4x125	500	3283.08	7542.00	3396.00	3621.00 (Dec-16)	3621.00 (Dec-16)	3621.00 (Dec-16)
32 Rangit-IV	3x40	120	726.16	1692.60	816.76	818.44	818.44	818.44
Sikkim				(06/2016)	(Jun-16)		(Jun-17)	(Jun-17)
33 Bhasmey	2x25.5	51	408.50	746.01	276.70		353.00	353.00
Sikkim				(03/2018)	(Oct-15)		(Jun-17)	(Jun-17)
34 Rangit- II Sikkim	2x33	66	496.44	496.44		119.88	125.76 (Feb-18)	126.83 (June-18)
35 Rongnichu	2x48	96	491.32	1187.00		94.24	126.53	947.53
Sikkim						(Nov-11)	(Mar-18)	(Nov.18)
36 Panan	4x75	300	1833.05	2516.00	152.30	161.00	165.00	168.70
Sikkim				(09/2016)				(Sept.18)
37 Gongri	2x72	144	1436.27	1436.27	521.21		599.56	599.56
Ar. Pradesh							(Dec-17)	(Dec-17)
Sub-total: Priv								
	vate Sector	3126.00						20862.99

Note: The expenditure figures are based on Information furnished by the developer to CEA Colored Cells denote information not available with CEA

 $Chapter\ 8$ Status of Environmental and Forest Clearance of Under Construction Hydro Electric Projects

C:	Nome of	Ctata	10	Ponofite	Data of	Date of	Data of	Date of
SI. No.	Name of Project	State	I.C. (No.xMW)	Benefits (MW)	Date of Clearance	Date of Env.	Date of Forest	Date of Approval
	1 10,000	ļ	(110.5)	(,	O.Ou.uoo	Clearance	Clearance	7 фр. ота.
Α	Commissioned during 2018-	-19						
1	Pare	Ar. Pr.	2x55	110.00	24.09.07	13.09.06	13.07.2009	04.12.08
2	Pulichintala	Telangana	4x30	30.00	-	09.06.2005	20.10.2006	25.04.07
	Total Commissioned	l (upto 30.09.	18):	140.00	-			
В	Under Execution		-		-			
	Central Sector							
1	Pakal Dul (CVPPL)	J&K	4x250	1000	03.10.06	12.07.12	15.12.15	28.10.14
2	Parbati-II (NHPC)	H.P.	2x400	800.00	03.01.01	04.06.01	04.09.2001	28.10.14
3	Tehri PSS (THDC)	Utt.	4x250	1000.00	10.10.88	19.07.90	04.06.87	18.07.06
4	Tapovan Vishnugad (NTPC)	Utt.	4x130	520.00	11.08.04	08.02.05	22.04.06	11/2006
5	Lata Tapovan (NTPC)	Utt.	3x57	171.00	08.02.06	21.02.07	30.04.07	41122.00
6	Vishnugad Pipalkoti (THDC)	Utt.	4x111	444.00	09/2006	22.08.07	28.05.13	21.08.08
7	Ramam-III (NTPC)	W.B.	3x40	120.00	12.09.06	17.08.07	18.10.08	10.09.14
8	Subansiri Lower (NHPC)	Ar. Pr./Asm.	8x250	2000.00	13.01.03	16.07.03	24.06.2004	09.09.03
9	Kameng (NEEPCO)	Ar. Pr.	4x150	600.00	30.04.91	29.03.01	03.08.2000	02.12.04
10	Naitwar Mori (SJVN)	Uttarakhand	2x30	60.00	02.03.10	16.06.2016	05.08.2016	16.10.17
	Sub-total (Cent			6715.00	-			
	State Sector		-	07 10.00	-			
11	Parnai (JKSPDC)	J&K	3x12.5	37.50	11.12.1992	24.12.2010	17.05.2013	25.10.2013
12	Lower Kalnai (JKSPDC)	J&K	2x24	48.00	16.08.2013	22.08.2014		16.08.2013
13	, ,	H.P.	3x33.33	100.00	19.09.02	15.11.02	20.12.02	26.09.03
14	Sawara Kuddu	H.P.	3x37	111.00	June, 07	May, 07	June, 06	June, 07
15	Shongtong Karcham	H.P.	3x150	450.00	16.8.12	19.05.11	22.03.11	-
16	Vyasi	Uttarakhand	2x60	120.00	25.10.2011	22.04.10	14.10.13	25.10.2011
17	•	Punjab	(33+3x33+1)	206.00	08/2009	18.11.81	Not Reqd.	04.05.11
18	Koyna Left Bank PSS	Mah.	2x40	80.00	-	16.05.07	Not Reqd.	20.02.04
19	Indrasagar Polavaram (PPA)		12x80	960.00	21.07.2010	28.07.10	21.07.10	25.02.09
20 21	Pallivasal Extn. Thottiyar	Kerala Kerala	2x30 1x30 + 1x10	60.00 40.00	31.01.07 05.06.08	Not Reqd. Not Reqd.	11.07.07 11.07.07	31.01.07 05.06.08
22	•			125.00	15.02.18	Not Nequ.	11.07.07	03.00.08
	Sub-total (Stat		17123	2337.50	13.02.10			
	Private Sector	le dector).	-	2557.50	=			
23	Ratle	J&K	4x205=1x30	850.00	-	12.12.12	27.04.12	19.12.12
24	Sorang	H.P.	2x50	100.00	-	07.09.06	Nov, 06	June, 06
25	Tidong-I	H.P.	100.00	100.00	-	18.06.08	18.06.08	23.07.07
26	Tangnu Romai- I	H.P.	2x22	44.00	-	01.05.09	19.01.10	30.11.07
27	Bajoli Holi	H.P.	3x60	180.00	-	24.01.11	08.07.11	30.12.11
28	Phata Byung	Uttarakhand	2x38	76.00	-	01.05.09	_	30.11.07
29	Singoli Bhatwari	Uttarakhand	3x33	99.00	-	24.08.07	16.01.09	11.07.08
30	Maheshwar	M.P.	10x40	400.00	_	07.01.94	Not Regd.	29.09.06
31	Teesta St. VI	Sikkim	4x125	500.00	-	21.09.06	25.04.08	27.12.06
32	Rangit-IV	Sikkim	3x40	120.00	_	16.05.07	26.12.07	06.07.07
33	Bhasmey	Sikkim	2x25.5	51.00	_	15.05.07	13.09.10	_
34	Rangit- II	Sikkim	2x33	66.00	_	16.04.10	22.10.10	10.2.10
35	Rongnichu	Sikkim	2x48	96.00	-	04.04.07	18.05.09	01.10.08
36	Panan	Sikkim	4x75	300.00	-	02.01.07	21.09.10	07.03.11
37	Gongri	Ar. Pradesh	2x72	144.00	-	07.09.12	19.03.13	04.02.13
37	Sub-total (Priva			3126.00		07.03.12	13.03.13	U4.UZ. I3
	Total : Under	•	-	12178.50	-			
	rotal . Officer	LA G CUUUII	-	12170.00	-			

Chapter 9

Status of Civil Package Award (First Package) of Under Construction Hydro Electric Projects

Sl. No.	Name of Project	State	Capacity (MW)	Benefits	Date of CCEA/ Investment	Date of letter of award
110.			(14144)	(MW)	Decision	(First Package)
	Commissioned during 2018-19					, , , , ,
1	Pare(NEEPCO)	Ar. Pr.	2x55	110.00	04.12.08	31.08.2009
2	Pulichintala	Telangana	4x30	30.00	25.04.07	01.08.2007
	Commissioned during 2018-19 upto 30.09.2	018)	-	140.00	_	
В	Under Execution		-		=	
	Central Sector					
1	Pakal Dul(CVPPL)	J&K	4x250	1000.00	28.1014	21.02.2018
2	Parbati-II (NHPC)	H.P.	4x200	800.00	11.09.02	09/2002
3	Tehri PSP	Uttarakhand	4x250	1000.00	18.07.06	23.06.2011
4	Tapovan Vishnugad (NTPC)	Uttarakhand	4x130	520.00	11/06	11/2006
5	Lata Tapovan (NTPC)	Uttarakhand	3x57	171.00	08/2012	17.08.2012
6	Vishnugad Pipalkoti (THDC)	Uttarakhand	4x111	444.00	21.08.08	17.01.2014
7	Ramam-III	W.B.	3x40	120.00		10.09.2014
8	Subansiri Lower (NHPC)	Ar.Pr./ Assam	8x250	2000.00	09.09.03	19.12.2003
9	Kameng (NEEPCO)	Ar. Pr.	4x150	600.00	02.12.04	08.12.2004
10	Naitwar Mori (SJVN)	Uttarakhand	2x30	60.00	16.10.2017	05.12.2017
	Sub-total (Central Sector):		-	6715.00	=	
	State Sector	10.17	2 12 5	27.50	21 10 2012	25 10 2012
11	Parnai (JKSPDC)	J&K	3x12.5	37.50	21.10.2013	25.10.2013
12	Lower Kalnai (JKSPDC)	J&K	2x24	48.00	16.08.2013	12.09.2013
13	Uhl-III	H.P. H.P.	3x33.33	100.00	19.09.02	02.04.2003
14	Sawara Kuddu Shongton Karcham	н.Р. Н.Р.	3x37	111.00	06/07 16.08.12	17.07.2007
15 16	· ·	H.P. Uttarakhand	3x150 2x60	450.00 120.00	25.10.11	04.08.2012 10.12.2013
17	Vyasi Shahpurkandi	Punjab	3x33+3x33+1x8	206.00	04.05.11	11.02.2013
18	Koyna Left Bank PSS	Mah.	2x40	80.00	20.02.04	20.06.2007
19	Indrasagar Polavaram (PPA)	Andhra Pr.	12x80	960.00	20.02.01	20.00.2007
20	Pallivasal	Kerala	2x30	60.00	31.01.07	31.01.2007
21	Thottiyar	Kerala	1x30 + 1x10	40.00	05.06.08	22.12.2008
23	Kundah Pumped Storage-I (TANGENDCO)	Tamil Nadu	1x125	125.00		15.02.2018
	Sub-total (State Sector):		-	2337.50	=	
	Private Sector		-		_	
24	Ratle	J&K	4x205+1x30	850.00	19.12.12	04.07.2013
25	Sorang	H.P.	2x50	100.00	06/06	06/2007
26	Tidong-I	H.P.	100.00	100.00	23.07.07	07.11.2008
27	Tangnu Romai- I	H.P.	2x22	44.00	2014-15	14.06.2010
28	Bajoli Holi	H.P.	3x60	180.00	30.12.11	29.05.2013
29	Phata Byung	Uttarakhand	2x38	76.00	06.10.08	12.04.2008
30	Singoli Bhatwari	Uttarakhand	3x33	99.00	11.07.08	20.06.2008
31	Maheshwar	M.P.	10x40	400.00	30.12.96	22.02.2097
32	Teesta St. VI	Sikkim	4x125	500.00	27.12.06	03/2007
33	Rangit-IV	Sikkim	3x40	120.00	06.07.07	22.11.2007
34	Bhasmey	Sikkim	2x25.5	51.00	Dec-08	12.04.2010
35	Rangit-II	Sikkim	2x33	66.00	10.02.10	24.10.2011
36	Rongnichu	Sikkim	2x48	96.00	01.10.08	07.04.2010
37	Panan	Sikkim	4x75	300.00	07.03.11	22.02.2014
38	Gongri	Ar. Pradesh	2x72	144.00	04.02.13	22.12.2011
	Sub-total (Private Sector):		-	3126.00	=	
	Total - Under	Execution:	-	12178.50	=	
	Additional					
1	Demwe Lower Works on the project yet to start for want of Fi	Ar. Pradesh nancial Closure.	5x342+1x40	1750.00	20.11.09	12/2010

Chapter 9.1

Ordering Sta	atus of TG sets for	Under Constru	uction Hydro	Electric Projects	1			
	Sumn	nary- Units Or	dered					
Sector	Benefits	Ca	Capacity Ordered					
	(MW)	BHEL	Others	Total Ordered	ordered			
Central Sector	6715.00	2655.00	3060.00	5715.00	1000.00			
State Sector	2337.50	426.00	1786.50	2212.50	125.00			
Private Sector	3126.00	400.00	2426.00	2826.00	300.00			
Total: Under Execution	12178.50	3481.00	7272.50	10753.50	1425.00			

Chapter 9.2
Ordering Status of TG sets of Under Construction Hydro Electric Projects

SI.	Name of the Project/State	Capacity (No.x MW)	Benefits (MW)	Make/Supplier of TG set	Date of Order
A.	Commissioned during 2018-19				
	Central Sector				
1	Pare(NEEPCO), Ar.Pr.	2x55	110.00	Andritz Hydro, India	01.10.10
2	Pulichintala, Telangana TSGENCO	4x30	30.00	BHEL	25.05.07
To	otal Commissioned during 2018-19 a	s on 30.09.18	110.00	_	
	Under Execution: Units ordered	-		_	
	Central Sector				
	BHEL Units				
1	Parbati-II (NHPC),(H.P.	4x200	800.00	BHEL	24.12.02
2	Tapovan Vishnugad (NTPC), Utt.	4x130	520.00	BHEL	01/2008
3	Lata Tapovan, Uttarakhand	3x57	171.00	BHEL	12/2012
4	Vishnugad Pipalkoti (THDC)	4x111	444.00	BHEL	18.11.14
5	Kameng (NEEPCO), Ar. Pr.	4x150	600.00	BHEL	03.12.04
6	Ramam-III (NTPC)	3x40	120.00	BHEL	10.09.14
	Sub-total- BHEL	<u>-</u>	2655.00	_	
	Other Units				
7	Tehri PSP (THDC)	4x250	1000.00	Alstom, France	23.06.11
8	Subansiri Lower (NHPC), Ar. Pradesh	8x250	2000.00	Alstom, France & India	11.02.05
9	Naitwar Mori (Uttarakhand)	2x30	60.00	Voith Hydro Pvt. Ltd.	20.07.18
	Sub-total- Others	_	3060.00	_	
	Sub-total (Central Secto	or):	5715.00		
	State Sector	- -			
	BHEL Units				
10	Uhl-III (H.P.) BVPCL	3x33.33	100.00	BHEL	15.02.07
11	Shahpurkandi, Punjab; PSPCL	3x33+3x33+1x8	206.00	BHEL	28.02.14
12	Vyasi , Uttarakhand UJVNL	2x60	120.00	BHEL	26.03.14
	Sub-total- BHEL	_	426.00		
	Chineese	-		_	
13	Pallivasal, Kerala ;KSEB	2x30	60.00	Dongfang Elec.Corp., China	31.01.07
14	Thottiyar, Kerala KSEB	1x30 + 1x10	40.00	Chongqing, China	22.12.08
	Sub-total- Chineese	-	100.00		
	OTHER UNITS	-		_	
15	Sawara Kuddu, H.P.	3x37	111.00	Andritz Hydro, India	05.02.09
16	Koyna Left Bank PSS, Maharashtra	2x40	80.00	Litostroj Slovania, Koncar, Croatia	16.12.10
17	Shontong Karcham, H.P.	3x150	450.00	Andritz Hydro, India	04.03.15
18	Parnai (JKSPDC) J&K	3x12.5	37.50	Andritz Hydro, India	-
19	Lower Kalnai (JKSPDC) J&K	2x24	48.00	GE Power India Pvt. Ltd.	-
20	Indrasagar Polavaram (PPA) Andhr	12x80	960.00	Navayuga (GE)	06-12-17
	Sub-total- Others	-	1686.50	_	
	Sub-total (State Sector	r):	2212.50	_	
		-		_	

SI. No.	Name of the Project/State	Capacity (No.x MW)	Benefits (MW)	Make/Supplier of TG set	Date of Order
	Private Sector				
	BHEL Units				
21	Maheshwar (M.P.)	4x100	400.00	BHEL	25.06.07
	Sub-total- BHEL		400.00	- -	
	OTHER UNITS			_	
22	Ratle (J&K)	4x205+1x30	850.00	Alstom, India	31.12.12
23	Sorang (H.P.)	2x50	100.00	Voith Siemens, India	06/2007
24	Tidong-I, (H.P.)	100.00	100.00	Alstom, India	28.02.11
25	Tangnu Romai- I, (H.P.)	2x22	44.00	Andritz Hydro, India	17.04.13
26	Phata Byung, (Uttarakhand)	76.00	76.00	Alstom, India	12.04.08
27	Singoli Bhatwari, Uttarakhand	3x33	99.00	Voith Hydro, India	15.06.11
28	Rangit-IV, (Sikkim)	3x40	120.00	Andritz Hydro, India	28.08.09
29	Bhasmey, (Sikkim)	2x25.5	51.00	Voith Hydro, India	14.04.10
30	Teesta St. VI, (Sikkim)	4x125	500.00	Alstom, India	04/2009
31	Rongnichu, (Sikkim)	2x48	96.00	Voith Hydro, India	28.09.11
32	Gongri, (Ar. Pradesh)	2x72	144.00	Andritz Hydro, India	13.12.13
33	Rangit-II, (Sikkim)	2x33	66.00	Gammon India Ltd.	24.03.12
34	Bajoli Holi, (H.P.)	3x60	180.00	Alstom, India	20.02.15
	Sub-total- Others		2426.00	-	
	Sub-total (Private Sect	or):	2826.00	_	
	Under Execution Total (Units	Ordered):	10753.50		
	Units not yet ordered		<u>-</u>	-	
	Central Sector				
35	Pakal Dul(J&K)	4x250	1000.00		
	Sub-total (Central Secto	or):	1000.00	_	
	State Sector			_	
36	Kundah Pumped Storage-I (Tamil Nad	1x125	125.00		
	Sub-total (State Sector	·):	125.00	_	
	Private Sector			_	
37	Panan, Sikkim	4x75	300.00		
	Sub-total (Private Sect	or):	300.00	_	
	Total: (Units not yet ordere	d)	1425.00	_	
	Total: Under execution		12178.50	_	

Chapter 9.3
Status of ordering of various packages for Under Construction Hydro Electric Projects

SI. No.	Project name/ Exec. Agency CEA clearance/ Approval Capacity (MW)	State Region	Contract	Scope of works & brief details	Contracting Agency (Name & Location)	Contract value (Rs. Crs.)	Date of Contract (commence ment)/ Completion
	er Execution	Т	1			T-	1
Cen	tral Sector						
1	Pakal Dul CVPPL 03.10.2006/ 28.10.2014 4x250 = 1000MW	<u>J&K</u> <u>NR</u>	Civil works	Power House Package- Letter of Acceptance issued to M/s. Afcons-JP Associates JV on 21.02.2018	M/s. Afcons-Jaiprakash Associates JV	1051.00	21.02.2018
			WOLKS	Dam Pkg. Letter of Acceptance issued to M/s Jaiprakash Associates on 21.06.2018	M/s Jaiprakash Associates	2853.00	21.06.2018
2	Parbati-II NHPC	H.P. NR		Lot-1: Civil & HM works for Dam and Part HRT (0-3500m)	M/s Patel-SEW JV,	322.9	11.09.2002 10.09.2007
	12.10.1999/ 11.09.2002			Lot-2: Civil & HM works of HRT (3500-24733m)	M/s Himachal JV	419.89	11.09.2002 10.09.2007
	4x200 = 800 MW			Contract terminated in March-	12 and Fresh awarded as unde	r.	
				Lot-2A: Balance civil works of	M/s Gammon-CMS JV,	455.63	13.08.2013
			Civil works	HRT by TBM Lot-2B: Balance civil works of HRT by DBM and associated HM works	Mumbai M/s Valecha Engg. Ltd, Mumbai	176.29	12.08.2017 <u>21.11.2013</u> 20.11.2017
				Lot-3: Civil & HM works of Power House, Pressure Shaft, Surge Shaft & Part HRT (24733-31525)	M/s Gammon India Ltd.	603.69	13.09.2002 13.03.2007
				Lot-4: Jiwa Nallah Works	M/s BJ_Techno-HAS (JV)	56.47	11.09.2002 10.09.2007
				Contract terminated and Fresh	awarded as under:	I.	
				Lot-4A: Balance Civil & HM works of Jiwa Nallah and associated works	M/s Coastal Projects, Noida	78.34	22.06.2011 21.04.2014
			E&M works	Generating Units, EOT Crane Main step up Transformers, Switch Yard and	M/s BHEL	354.44	24.12.2002 23.04.2007
				Electrical & Mechanical Auxiliaries	M/s BHEL	34.2	24.12.2002 23.04.2007
			E&M works	Design, Manufacture, Supply, Erection, Testing & commg.	M/s BHEL	391.11	29.12.2006 02/2011
			H&M works	Hydro-Mechanical Packages	M/s Om Metals-SPML (JV)	96.08	26.07.07 15.8.10
3	Tehri PSS, THDC, 18.7.06 Nov-11 (Revised CCEA) 4x250=1000 MW	<u>Uttara.</u> <u>khand</u> <u>NR</u>	EPC/ Turnkey	i. Planning, Design and Engg. ii. Civil works iii. Supply of EM & HM (off shore) iv. Supply of E&M and HM (on shore) E&M and HM services	Consortium of M/S Alstom Hydro France and Hindustan Construction Company with M/s Alstom Hydro, France as lead partner	Total in 1843.49 E&M equip:- Euro 62.92 million + 474.43 Cr.	23.06.2011 27.07.11 26.01.2016 (Commence ment <u>Date</u>)
			Contract				U-1: 48 Mth. U-2: 50 Mth. U-3: 52 Mth. U-4: 54 mth. (from commenc.)

SI. No.	Project name/ Exec. Agency CEA clearance/ Approval Capacity (MW)	State Region	Contract	Scope of works & brief details	Contracting Agency (Name & Location)	Contract value (Rs. Crs.)	Date of Contract (commence ment)/ Completion
4	Tapovan Vishnugad NTPC 11.08.2004/Nov, 2006	<u>Uttara.</u> <u>khand</u> <u>NR</u>		Construction of Barrage and De-silting chambers	M/s SSJV Projects Pvt. Ltd. and M/s ZVS, Russia	27691	01/2007 07/2012 Contract terminated in Nov-10.
	4x130 = 520 MW			Contract terminated in Novemb			
			Civil works	Construction of Barrage and De-silting chambers (Balance Works)	M/s Rithwik Projects Pvt. Ltd., Hyderabad.	457.57	07/2012 03/2015
				Works have been re-awarded. Details to be provided. Power House & Penstock	M/s L&T Ltd. and M/s Alpine Mayreder Bau GmbH M/s Patel Engg. Pvt. Ltd.	455.921 221.28 Cr. +	11/2006 08/2012 05/2007
			E&M works	package Turbine generating units and associated auxiliaries	M/s BHEL	Euro 37.58m 328.28 crs.	08/2012 1/.2008 12/12
			н&м	Manufacturing, erection &	M/s Om Metal Infra project	64.19 Cr. +	10./07
5	Lata Tapovan, NTPC Aug-2012 3x57= 171 MW	Uttara khand NR	works Civil & HM works	Commissioning of various gates. EPC Contract	Ltd. M/s L&T	€1.26m 780.54	09/12 17.08.2012 16.08.2017
	3X37= 171 WW		E&M Package		BHEL	2611.04	Dec, 12 June, 17
6	Vishnugad Pipalkoti, THDC	Uttara khand NR	Civil & HM works	EPC Contract	M/s HCC Ltd	1597.30	17.01.2014 16.07.2018
	21.08.2008 4x111= 444 MW		E&M Package	EPC Contract	BHEL	360.36	18.11.2014 17.11.2018
7	Subansiri Lower NHPC 07.06.2001/09.09.03	Ar.Pr/ Assam NER		Dam/Barrage, Water conductor system	M/s BGS – SGS - Soma JV, Hyderabad	1098.32	19.12.2003 12/2009
	8x250= 2000 MW		Civil works	Power House & Tail Race civil works	M/s L & T LTD, Chennai	921.59	19.12.2003 12/2009
				Supply of CIF/CIP: Supply of all off shore equipments and material including general and specified spares.	Consortium of M/s Alstom Power Hydraulique, France And M/s Alstom Project India Ltd.	Euro 76.80 million + US\$ 6,779,760.	11.02.2005 08/2010
			E&M works	Ex-works supply of all equipment and material including general and specified spares of Indian origin.	Consortium of M/s Alstom Power Hydraulique, France and M/s Alstom Project India Ltd.	€ 23.21 million + US\$ 14,56 million + 727.97 crs	11.02.2005 08/2010
				Local transportation including port clearance and port charges and inland insurance and installation services.	M/s Alstom Project India Ltd.	1,23,74,37,486. 00	11.02.2005 08/2010
			H&M works	Supply, erection & commng. of gates	M/s Texmaco Ltd.	283.48 Cr. + Euro 2.22 M	19.06.2006 04/2010
8	Kameng NEEPCO 12 2004/ 4x150 = 600	Ar. Pr. NER		Package-I Bichom Dam & part of Bichom & Tenga tunne		143.81	08.12.2004 08.02.2009
			Civil and H&M	Package-II Tenga Dam & part of Bichom & Tenga Tunnel & part of Tenga kimi tunnel	M/s Patel – Unity JV, Mumbai	116.40	08.12.2004 08.02.2009
			works	PackageIII P.H. civil works & part of Tenga kimi tunnel	M/s OMML & JSC-JV, New	131.65	08.12.2004 08.02.2009
				Package-IV Hydro-mechanical works & penstock lining.	236.14	17.12.2004 51 months	

Sl. No.	Project name/ Exec. Agency CEA clearance/ Approval Capacity (MW)	State Region	Contract	Scope of works & brief details	Contracting Agency (Name & Location)	Contract value (Rs. Crs.)	Date of Contract (commence ment)/ Completion
				Diversion Tunnel	M/s SEW Coastel-JV	39.44	07.01.2010
			E&M	(Re-awarded) Package-V	Hyderabad M/s. BHEL, New Delhi.	241.11	07/2010 03.12.2004
	D 111	W.D.	works	Generating Units	M/ C' 1 A IV	260.02	12/2009
9	Ramam-III NTPC Ltd. 3x40= 120 MW	W.B. E.R.	Civil works	Approach road to right bank of barrage to access various project component, Barrage construction, Under ground de- silting chamber with SFT and 5.1 km HRT	M/s. Simplex-Apex-JV	360.83	10.09.14 09/2019
			& HM works	Access from bridge on Rammam river to various proj. components, 3.1 km HRT, Surface Power House, 740 m TRC and 132 KV Switchyard.	M/s. SEW Infrastructure Ltd.	265.39	12.12.14 12/2019
			E&M works	Design, Engineering, Manufacturing, Supply, Insurance, Erection, Testing & Commissioning works for EM works EPC contract package.	M/s. BHEL	224.67	19.02.2015 11/2018
10	Naitwar Mori (SJVN Ltd.)	Uttra khand	Civil Works	Major Civil works	M/s. Jaiprakash Associates Ltd.	370.87	05.12.2017 04.09.2021
	02.03.2010 (2x30=60 MW)		E&M works	-	M/s. Voith Hydro Pvt. Ltd.		11.06.2018 11.10.2021
			H&M works	-	M/s GHW Pvt. Ltd.		18.04.2018 18.06.2022
	State Sector		l				
11	Parnai JKSPDC 21.10.2013	NR <u>J&K</u>	Civil works	EPC contract	M/s. Patel Engineering Ltd. & M/s. Alstom India.		25.10.2013
	3x12.5= 37.5 MW		E&M works	T.G. Set	M/S.Andritz Hydro, India		
12	Lower Kalnai JKSPDC	NR J&K	Civil works	EPC contract	M/s Coastal Projects Ltd.		12.09.2013
	16.08.2013 2x24= 48 MW		E&M works	T.G. Set	M/s. GE Power India Pvt. Ltd.		
13	Uhl-III, BVPC Ltd. 19.09.02 / (TEC -2x50 MW) 3x33.3 = 100	H.P. NR	Civil	Neri Intake works & power channel	M/s SSJVPP Ltd. 12 th floor S.N.Tower 25/2 M.G.Road, Banglore Fresh Package awarded on 25.10.08 to: Continental Corp Project Ltd.	8.68	18.04.05 15.8.07 Re-awarded on 25.10.08
			works & HM Works	Head Race Tunnel (HRT)	M/s SSJVPP Ltd. 12 th floor S.N.Tower 25/2 M.G.Road, Banglore 560001 Package re-awarded to: Continental Corp Project Ltd Re-awarded to M/s Abir Infrastructure Pvt. Ltd., Gurgaon.	69.58	02.04.03 30.04.07
				Rana Intake Works & Power channel	M/sTRG Industries Pvt Ltd E- 461 Greater Kailash –II New Delhi	17.53	<u>26.07.05</u> 26.10.07
				Penstock fabrication, erection	M/s PES.Engineers Pvt. Ltd. Hyderabad-500016	57.26	27.05.05 27.11.07

Sl. No.	Project name/ Exec. Agency CEA clearance/ Approval Capacity (MW)	State Region	Contract	Scope of works & brief details	Contracting Agency (Name & Location)	Contract value (Rs. Crs.)	Date of Contract (commence ment)/ Completion
				Power House	M/s Pilot Engg., Ludhiana	9.87	19.6.2007 12/2009
			E&M works	Generating Equipment & Associated Aux, Transformers	M/s BHEL	117.36	15.02.07 15.04.10
14	Sawara Kuddu HP Power Corporation, 3x36.67=110	H.P. NR	Civil	Package-I: Barrage, Power Intake, Desanding Arrangements and Gates & Hoisting Arrangements	M/s Patel Engineering Ltd.	283.49	08.10.2009 07.06.2012
			and H&M	Package-II: Construction of HRT	M/s Aban Coastal JV	115.92	17.07.2007 16.07.2011
			works	Contract Terminated or	n 09.01.2014. Re-awarded on 03.	11.2014 to M/s. I	ICC.
				Package-III: Power House Complex, Surge Shaft, Pressure shaft, Machine Hall, Erection Bay, Transformer Cavern, Pot Head Yard, Cable Tunnel, MAT & other Tunnels and TRT	M/s Patel Engineering Ltd.	153.37	04.03.2009 03.06.2012
			E&M works	Package-IV: Generating Units with associated Auxiliaries, Generator Transformers, 245 KV GIS, XLPE Cable and other power equipment	M/s Andritz Hydro Pvt.Ltd.	180.54	<u>28.04.2009</u> 27.04.2012
15	Shongtong Karcham H.P. Power Corpn. Ltd. Clearance: 16.08.2012/ 3x150= 450 MW	H.P. 2017-18 2017-18	Civil And H&M works	EPC Contract Package for Civil & HM works	M/s Patel Engineering Ltd.	103.24	04.08.2012 03.08.2017
16	Shahpurkandi, Irrigation Deptt/PSPCL	Punjab NR	Civil works	Main Dam alongwith Two head regulators	SOMA-BUREYA Joint Venture	687.51	11.02.2013 Oct- 2016
	04.05.2011 3x33+3x33+1x8= 206 MW		& HM works	Hydel Channel	M/s Gurinder Singh Contractor	90.11	26.02.2013 Oct- 2015
	200 M W		E&M works	EPC Contract	BHEL		28.02.14
17	Koyna Left Bank PSS WRD, Govt. of	Maha. WR	Civil and	Barrage, Intake tunnel, Twin lake tap, Ventilation tunnel, Power house, Intake structure	M/s B.T. Patil-Malaxmi (JV), Pune	131.91 Crs.	20.06.2007 30.06.2013
	Mah. 20.02.2004 2x40 = 80 MW		H&M works	,HRT, Pressure shaft, tail surge shaft, pen stoke, TRT, Bus duct tunnel, Lower intake structure	M/s Patel Engg. Ltd. Mumbai	118.86 C rs.	<u>03.10.2007</u> 30.06.2016
			E&M works	Design, manufacture, testing & commissioning of TG unit and auxiliaries	M/s IVRCL Ltd. Pune Turbine- Litostroj Slovania Generator- Koncar, Croatia	Euro 4.03 Crs + 177.99 Crs	16.12.2010 15.12.2014
18	Polavaram (PPA) 21.07.10/ 25.02.09	Andhra Pradesh	Civil	Investigation and L.P schedules etc., (Balance) &	M/s. Trans stroy-JSCECUES (JV), Hyderabad	4054.00	02.03.2013 01.03.2018
	12x80 = 960MW	<u>S.R.</u>	works & HM works & E&M works	EPC contract on TURNKEY basis.	M/s. Navayuga Enggineering Company	3220.28Crs	20.12.2017

Sl. No.	Project name/ Exec. Agency CEA clearance/ Approval Capacity (MW)	State Region	Contract	Scope of works & brief details	Contracting Agency (Name & Location)	Contract value (Rs. Crs.)	Date of Contract (commence ment)/ Completion
19	Pallivasal KSEB/ Not Req./31.1.2007 2x30=60	Kerala SR	Civil, H&M works and E&M works	The work was awarded to M consortium as a single packag regard was executed on 31.01.2 completion is 48 months i.e. 01 E&M: Dongfang Electric Corpo	ge and an agreement in this 2007. The contractual date of 3.2011.	242.96 crs + US\$57 million	31.01.2007 01.03.2011
20	Thottiyar KSEB	<u>Kerala</u> <u>SR</u>	Civil works	Dam, Water Conductor System, power House	M/s Coastal Projects Private Ltd- Chongqing	44.23	22.12.2008 19.05.2012
	1x30 + 1x10 = 40 MW		H&M works	Gates, erection, commissioning	Joint Venture, Hyderabad E&M: Chongqing, China	24.09	22.12.2008 19.05.2012
			E&M works	Planning, Engineering, Manufacture, Supply, Erection, testing & commissioning	31 3 /	75.68	22.12.2008 19.05.2012
21	Vyasi UJVNL 2x60=120 MW	Uttra khand	Civil works	Intake, Dam half portion of HRT 1.35 km.	M/s. Gammon India Ltd.	317 Crs.	
				Half posrtion of HRT 1.35 km, Surge Shaft, Penstock, Powerhouse, TRC	M/s. NPCC Contract value	114.59 Crs.	
			E&M works	EPC contract for E&M Works	M/s. BHEL	125 Crs.	26.03.2014
22	Kundah Pumped Storage Phase-I 1x125=125 MW	Tamil Nadu		Package-I :Power House HM works on the Downstream side of P/House(Phase-I).	M/s. Patel Engg., Mumbai - Package-I	346.48	15.02.18 15.02.22
			Civil & HM Works	Package-II: Head Race Tunnel, Head Surge Shaft, Pressure Shafts, HM works on the Upstream side of P/House (Phase-I).	M/s. Kundah PSP Consortium - Package-II	321.34	15.02.18 15.11.21
			E & M Works	Arrangements are being done for floating retender during February 2019.			
	Private Sector						
23	Ratle GVK Ratle HEP Pvt. Ltd.	J&K NR	Civil & HM Works	EPC contract for Civil & HM works including infrastructure works	GVK Projects & Technical Services Ltd.	2400	<u>20.07.2012</u> 31.12.2017
	(GRHEPPL) 19-12-2012 4x205+1x30= 850		E&M works	EPC contract for E&M Works	M/s Alstom, India	800 Cr. + Euro 600000 +	31.12.2012 31.12.2017
	MW		Review o	f Design of EPC Contractors	Lahmeyer International (India) Pvt. Ltd.	USD 4200000 8.30 Cr. + Euro 580000	23.03.2013
24	Sorang Himachal Sorang Power Pvt. Ltd	H.P. NR	Civil works	Power house, and other works	M/s NCC-Maytas- SSJV Consortium	184	06/2007
	2x50=100 MW		E&M works	Manufacturing., Supply, erection & commng. of TG units	M/s Voith Siemens, India	146	06/2007
25	Tidong-I M/s NSL Tidong Power Gen. Ltd. 2x50 = 100 MW	HP NR	Civil	Construction of River diversion, barrage, intake, Desilting basins, storage reservoir & HRT (RD 0 m -905 m)	M/s SCL Infratech Ltd. Hyderabad	127.996	<u>07.11.2008</u> 06.11.2011
			works	Construction of HRT (RD 905 m-RD 5537 m)	M/s SCL Infratech Ltd. Hyderabad	83.327	7.11.2008 09/2014
				Construction of HRT (RD 5537 m -RD 8537 m)	M/s Himalaya Construction (P) Ltd.	31	07.07.2011 06.07.2015

Sl. No.	Project name/ Exec. Agency CEA clearance/ Approval Capacity (MW)	State Region	Contract	Scope of works & brief details	Contracting Agency (Name & Location)	Contract value (Rs. Crs.)	Date of Contract (commence ment)/ Completion
				Construction of Surge Shaft, Pressure Shaft, Power House and Tail Race Channel	M/s Himalaya Construction (P) Ltd.	40	07.07.2012 06.06.2015
			E&M works	Supply, Installation, testing & commissioning of TG sets	M/s Alstom Projects, India	84	28.02.2011 27.05.2013
26	Tangnu Romai-I M/s Tangu Romai Power generation 2x22= 44 MW 30.11.2007	HP NR	Civil works	Construction of Diversion Barrage, Intake, desilting, HRT, Surge Shaft, Penstok, Power House & Tail Race Channel	M/s Sai Urja Hydel Projects (P) Ltd., Shimla	164.7	14.06.2010 06/2014
	HPSEB		E&M works	Supply, installation, T&C of TG set, Switchyard equipment & associated auxiliaries	M/s Andritz Hydro, India	56	17.04.2013 16.07.2015
27	Bajoli Holi M/s GMR Bajoli Holi Hydro Power	HP NR	Civil works	Lot-I & Lot-II All Major Civil Works	M/s Gammon India Ltd.	369 +400	<u>29.05.2013</u> 30.11.2017
	Pvt. Limited 31.12.2011		E&M works	E&M works	M/s. Alstom, India		
28	Phata Byung M/s Lanco	Uttarak hand	Civil works	Dam, water conductor System, power House	Lanco Infratech Ltd.	206	12.04.2008 07/2012
	06.10.2008 2x38 MW = 76 MW	<u>NR</u>	H&M works	Design, Engineering, Manufacture, Farication & Erectio,n of all hydro- mechamical equipment	M/s CIMMCO	34	12.04.2008 08/2012
			E&M works	Manufacturing., Supply, erection & commng. of TG units	M/s Alstom Project, India	84	12.04.2008 08.2012
29	Singoli Bhatwari M/s L&T		Civil	P-1 (Project Roads & Bridges)	M/s L&T DPBU	34.2214	<u>2.5.2008</u>
	11.07.2008 3x33 MW = 99 MW		works	P-2 (Dam/Barrage, Tunnels)		381.7573	<u>6.10.2008</u>
				P-39Power House, Tail Race Tunnel &Associated works)		87.7931	20.6.2008
			H&M works	Supply, fabrication, Manufacturing, commissioning of Gates and Hoists	M/s General Mechanical Works Private Limited	25.45	4.12.2011 12/2014
				Supply, fabrication, Manufacturing, commissioning of Steel Liners	NA		
			E&M works	Generating units and auxiliaries	M/s Voith Hydro, India	EURO 1813069 + \$ 3006954 + 963332930 +	15.06.2011
30	Maheshwar,	<u>M. P.</u>	Civil	All civil works like dam, Power	M/s SEW Construction –	122570000 275.0 Crs.	22.02.1997
	SMHPCL 12 96/29.9.2006 (FC)	<u>WR</u>	and HM works	Dam, HRC, Penstock PH etc.	Prasad and Company Ltd.	22.02.97	03/2005
	10x40= 400MW		E&M works	Manuf., Supply, erection & commng. of TG units	M/s BHEL	470.5 Crs. + USD \$ 11.74 M 18.05.2001	25.06.2007 10/ 2009
31	Teesta-VI M/s Lanco Energy	Sikkim NER	Civil works	Dam, Tunnel , Power House, Surge-Shaft, Intake	EPC contract		03/2007
	Pvt. Ltd. 27.12.2006/		H&M works	Design Engineering Fabrication & Erection of Gates	To M/s Lanco Infratech Ltd.	2260.00	10/2011
	07/.2007(FC) 4x125= 500MW		E&M works	Main Plant Generating units, and auxiliaries	M/s Alstom Projects, India	568.00	04/2009

Sl. No.	Project name/ Exec. Agency CEA clearance/ Approval Capacity (MW)	State Region	Contract	Scope of works & brief details	Contracting Agency (Name & Location)	Contract value (Rs. Crs.)	Date of Contract (commence ment)/ Completion
32	Rangit-IV Jal Power Corp.	Sikkim NER		Dam, Intake, desilting chamber Package		125.297	01.02.2008 46 months
	Ltd. 06.07.2007/23.10.20			HRT Package		127.9	22.11.2007 47 months
	07(FC) 3x40 MW= 120		Civil works	Power House, Surge-Shaft, Pressure Shaft, Switchyad & Tail race Channel	M/s Coastal Projects Pvt. Ltd	77.789	23.05.2008 48 months
				Road diversion Tunnel		7.938	6.12.2007 4 months
				Hill slopes Stabilization	M/s Bumi Engineering	19.951	16.01.2010 12 months
			H&M works	Supply, Fabrication, Assembly, testing, painting, erection of various gates and their operating equipment including accessories, auxillaries etc.	M/s Texmaco Rail & Engg. Ltd.	36.7	12 months
			E&M works	Package-I (Generating units and auxiliaries)	M/s Andritz Hydro, India	111.11	28.08.2009 12/2012
				Package-II (Balance of Plant)	M/s Siemens Ltd.	53.9	14.04.2011 04/2013
33	Bhasmey Gati Infrastructure 2x25.5 = 51 MW	<u>Sikkim</u> <u>NER</u>	Civil works	Dam, Tunnels , Power House, Surge Shaft, Pressure Shaft, Intake	M/s Simplex Infrastructure Ltd.	160	12.04.2010 11/2012
			H&M works	N.A.			
			E&M works	Manufacturing., Supply, erection & commng. of TG units	M/s Voith Hydro, India	93	14.04.2010 10/2012
34	Rangit-II Sikkim Hydro Power Limited	<u>Sikkim</u> <u>NER</u>	Civil &HM works	EPC Contract	M/s Coastal Project Limited	220.35	13.12.2011 23.10.2013
	2x33= 66 MW		E&M works		M/s. Gammon India Ltd.		24.03.2012
35	Rongnichu Madhya Bharat Power Corporation	Sikkim NER	Civil works	Barrage, Desilting Basin, Tunnel, Power House, Surge Shaft, Pressure Shaft, Intake etc.	M/s SEW Infrastructure Ltd.	157.298	07.04.2010 05.10.2013
	Ltd. 2x48= 96 MW		E&M works	Manufacturing., Supply, erection & commng. of TG units	M/s Voith Hydro, India	101.100	28.09.2011
36	Panan Himagiri Hydro Energy Pvt. Ltd. 07.03.2011	Sikkim NER	Civil works	Coffer Dam, Diversion Tunnel, Dam, Desilting Basin, Power House, Surge Shaft, Pressure Shaft, Intake etc.	M/s Essar Projects (India) Ltd	392.40 (Excl. cost of cement, Steel, explosives)	22.02.2014 21.02.2018 (48 months)
	4x75= 300 MW		E&M works	Manufacturing., Supply, erection & commng. of TG units	Under Award		
37	Gongri Dirang Energy Pvt.	Ar. Pradesh	EPC Ctrt.	Planning, Engineering, Design and Construction of Civil, HM, E&M & Infrastructure works.	Patel Engineering Ltd, Mumbai	989.589	<u>22.12.2011</u> 19.11.2017
	Ltd. 04.02.2013	<u>NER</u>		LOUVI OF INFRISTRUCTURE WORKS.	(42 months from date of start) issued consent to establish in 1		ontrol Board
	2x72= 144 MW		E&M works	Manufacturing., Supply, erection & commng. of TG units	M/s Andritz Hydro Pvt. Ltd.		13.12.2013

CHAPTER – 10

Status of financial closure of Under Execution Private Sector H. E. Projects

			Under Execution I fivate Sector 11.	
l. No.	Name of Project, State, Capacity,	Implementing Agency	Financial Closure Status	Remarks/ Constraints
	Date of TEC	Agency		Constraints
	Under Execution	•		1
1.	Sorang H.P. 2x50 MW June, 2006	M/s Sorang Power Pvt. Ltd.	Financial closure achieved in June, 07.	
2.	Maheshwar, M.P., 10x40 MW, 30.12.96	Shree Maheshwar Hydel Power Corporation Ltd.	Financial closure achieved on 29.9.2006.	
3.	Teesta-VI, Sikkim 4x125 MW 27.12.2006	M/s Lanco Energy Pvt. Ltd.	Financial closure achieved in July, 07.	
4.	Rangit-IV, Sikkim 3x40 MW 06.07.2007	M/s Jal Power corporation Ltd.	Financial closure achieved on 25.01.2010.	
5.	Tidong-I ,H.P. 100 MW 23.07.2007	M/s Nuziveedu Seeds	Financial closure achieved on 25.03.2010.	
6.	Tangu Romai,H.P. 2x22 MW 30.11.2007	Tangu Romai Power Gen. Pvt. Ltd.	Financial closure achieved on 22.01.2010.	
7.	Phata Byung Uttarakhand 2x38 MW 06.10.2008	M/s Lanco	Financial closure achieved on 25.07.2009.	
8.	Singoli Bhatwari Uttarakhand 3x33 MW 11.07.2008	M/s L&T	Financial closure achieved on 9.5.2011.	
9.	Bhasmey, Sikkim 2x25.5= 51 MW Dec, 2008	M/s Gati Infrastructure	Financial closure achieved on 25.03.2010	
10.	Rangit Stage- II Sikkim 2x33= 66 MW 10.02.2010	M/s Sikkim Hydro Power Ventures Limited	Financial closure achieved on 15 th Jan, 2014, 31 st March 2015 (Revised).	
11.	Rongnichu,Sikkim 2x48= 96 01.10.2008	M/s Madhya Bharat Power Corporation Ltd.	Financial closure achieved. Loan agreement signed on 21.03.2011	
12.	Bajoli Holi, H.P. 3x60= 180 MW 30.12.2011	M/s GMR Bajoli Holi Hydro Power Pvt. Ltd.	Financial closure achieved. Loan agreement signed with IDBI Bank.	
13.	Ratle, J&K 4x205+1x30= 850 MW	M/s GVK Ratle HEP Pvt. Ltd. (GRHEPPL)	Financial closure achieved.	
14.	Panan, Sikkim 4x75= 300 MW 07.03.2011	Himagiri Hydro Energy Pvt. Ltd.	Financial closure with total debt of Rs. 1516.42 is tied up with PFC ((808.76 Crores), PTC (Rs. 120 Crores) & REC (Rs 587.67 Crores).	
15	Gongri ,Ar.Pr. 2x72= 144 MW 04.02.13	M/s Dirang Energy Private Limited	Financial closure achieved on 15.02.2013.	
16.	Works Awarded by Demwe Lower Ar. Pradesh 5x342+1x40 MW 20.11.2009	ut yet to start M/s Athena Demwe Power Pvt. Ltd.	Financial closure awaited.	

Chapter 11

DETAILS OF UNDER CONSTRUCTION HYDRO ELECTRIC PROJECTS (ABOVE 25 MW)
HAVING TIME/COST OVERRUN

SI. No	Project Name/(I.C.)/ Executing Agency	State	Unit No.	Cap. (MW)	Org. Comm. Sched.	Rev. Comm. Sched.	Ant. Comm. Sched.	Time over run (month s)	Org. Cost (Rs. in Crores)	Rev. Cost (Rs. in Crores)	Latest/A nt. Cost (Rs. in Crores)	Cost over run (Rs. in Crores)	Reasons for time and cost over run
1	2	3	4	5	6		7	8	9		10	11	12
	CENTRAL SECTOR												
1	Tapovan Vishnughad (4x130 = 520 MW) NTPC	Uttara khand	1 2 3 4	130 130 130 130	2012-13 2012-13 2012-13 2012-13 (Mar'13)	2015-16 2015-16 2015-16 2015-16 (Mar'16)	2020-21 2020-21 2020-21 2020-21 (Dec'20)	93	2978.48 (11/06)	3846.30 (01/14)	3846.30 (01/14)	867.82	 Heavy water ingress due to bad geology in HRT and rock fall on TBM. TBM struck up thrice. Flash flood in June, 2013 & Aug'12 damaging coffer dam. Termination of civil contracts for Barrage and HRT. Cash flow issues with civil contractors.
2	Lata Tapovan (3x57 = 171 MW) NTPC	Uttara khand	1 2 3	57 57 57	2017-18 2017-18 2017-18 (Aug'17)		2022-23 2022-23 2022-23 (subject to re-start of works(4 years))	67	1527.00 (07/12)		Under revision	N.A.	 Flash flood during June, 2013 in Uttarakhand. Local issues / non-start of works in Barrage area Hon'ble Supreme court ban on construction works since May-14
3	Rammam-III (3x40= 120 MW)	West Bengal	1 2 3	40 40 40	2019-20 2019-20 2019-20 (Sep'19)		2021-22 2021-22 2021-22 (Feb,22)	} 29	1381.84 (10/14)		1381.84 (10/14)	Nil	 Delay in getting permission for tree felling from Govt. of West Bengal for Access road from Adit-1 to Adit-2. Cash flow issues with civil contractors. Strike / bandh during Gorkhaland agitation.
4	Kameng (4x150 = 600 MW) NEEPCO	Central	1 2 3 4	150 150 150 150 150	2009-10 2009-10 2009-10 2009-10 (Dec'09)		2019-20 2019-20 2019-20 2019-20 (Sep,19)	115	2496.90 (03/04)		6179.96 (03/15)	3683.06	 Change in dam parameters. Slow progress in dam & HRT due to bad geology, heavy seepage, inadequate machinery. Flash flood in Oct. 08 and Sept. 2012. Ingress of water in HRT. Poor approach roads. Contractual issues. Shortage of aggregate. Clearance for quarry from State Govt. Slow Progress of works. Leakage from penstocks & rectification of defects. Cash flow issues with civil contractor
5	Tehri PSS (4x250 = 1000 MW) THDC	Uttara khand	1 2 3 4	250 250 250 250 250	2010-11 2010-11 2010-11 2010-11	2015-16 2015-16 2015-16 2015-16	2021-22 2021-22 2021-22 2021-22	140	1657.60 (Dec-05)	2978.86 (Apr'10)	3939.11	2281.51	 Approval of RCE as L-1 price bid was more than cost estimate. RCE approved in Nov-2011. Cash flow problem with contractor. Litigation by bidders.

SI. No	Project Name/(I.C.)/ Executing Agency	State	Unit No.	Cap. (MW)	Org. Comm. Sched.	Rev. Comm. Sched.	Ant. Comm. Sched.	Time over run (month s)	Org. Cost (Rs. in Crores)	Rev. Cost (Rs. in Crores)	Latest/A nt. Cost (Rs. in Crores)	Cost over run (Rs. in Crores)	Reasons for time and cost over run
1	2	3	4	5	6		7	8	9		10	11	12
					(July'10)	(Feb'16) RCE-I	(Mar'22)						 Poor geology. Local agitation at Asena Quarry. Agitation at muck disposal area. Poor preparedness of contractor. Revision of Lay out of machine hall due to poor geology. Works stalled since April, 2018 due to funds constraints with contractor
6	Parbati - II (4x200 = 800 MW) NHPC	Himachal Pradesh	1 2 3 4	200 200 200 200 200	2009-10 2009-10 2009-10 2009-10 (Sept'09)		2021-22 2021-22 2021-22 2021-22 (Dec,21)	147	3919.59 (12/01)		8398.75 (03/15)	4479.16	 Hon'ble High Court of Himachal Pradesh ban on stone crusher operation. Delay in revised forest clearance. TBM suffered extensive damage due to heavy ingress of water and slush in TBM face in Nov, 2006. Slide in Power House area in Apr-04, Jun-06 and Feb-07. Flash flood in 2004,2005,2010 and 2011. Jiwa Nallah works affected due to cavity treatment. Contractual issues. Poor geology in HRT. Cash flow issues with civil contractor.
7	Subansiri Lower (8x250 = 2000 MW) NHPC	Arunacha 1 Pradesh/ Assam	1 2 3 4 5 6 7 8	250 250 250 250 250 250 250 250 250	2009-11 2009-11 2009-11 2009-11 2009-11 2009-11 2009-11 (Sep'10)		2022-23 2022-23 2022-23 2022-23 2022-23 2022-23 2022-23 (subject to re-start of works (4 years))	> 150	6285.33 (12/02)			12274.16	 Delay in transfer of forest land. Disruption of works by locals in Ar. Pradesh side. Slope failure in Power House in Jan, 2008. Damage to bridge on Ranganadi river. Change in design of surge shafts to surge tunnels. Stoppage of works due to agitation launched by Anti Dam activists in Assam against construction of Project. Work stopped since 16.12.2011. Issue of D/s impact studies. Case in NGT.
8	Vishnugad Pipalkoti (4x111 = 444 MW) THDC	Uttara khand	1 2 3 4	111 111 111 111	2013-14 2013-14 2013-14 2013-14 (Jun'13)		2022-23 2022-23 2022-23 2022-23 (Dec'22)	114	2491.58 (03/08)		3789.61 (05/17)	1298.03	 CCEA approval in Aug-2008 but works could not be awarded due to Forest clearance/diversion of forest land. Forest land was acquired in January-14 and subsequently works awarded in January-2014. Disruption of works by local people. Cash flow problem with contractor.
9	Pakal Dul 4x250 = 1000 MW CVPPL	Jammu & Kashmir	1 2 3 4	250 250 250 250 250	2020-21 2020-21 2020-21 2020-21		2023-24 2023-24 2023-24 2023-24	} 40	8112.12		8112.12		> Delay in Award of Works.

SI. No	Project Name/(I.C.)/ Executing Agency	State	Unit No.	Cap. (MW)	Org. Comm. Sched.	Rev. Comm. Sched.	Ant. Comm. Sched.	Time over run (month s)	Org. Cost (Rs. in Crores)	Rev. Cost (Rs. in Crores)	Latest/A nt. Cost (Rs. in Crores)	Cost over run (Rs. in Crores)	Reasons for time and cost over run
1	2	3	4	5	6		7	8	9		10	11	12
					(Apr '20)		(Aug '23)						
	STATE SECTOR												
10	Parnai 3x12.5= 37.5 MW JKSPDC	Jammu & Kashmir	1 2 3	12.5 12.5 12.5	2017-18 2017-18 2017-18 (Jan'18)		2021-22 2021-22 2021-22 (Mar,22)	50	640.41 (Completion cost)		640.41 (Comple tion cost)	Nil	➢ Slow progress of works.➢ Delay in Land acquisition.
11	Lower Kalnai 2x24= 48 MW JKSPDC	Jammu & Kashmir	1 2	24 24	2017-18 2017-18 (Sep'17)		2022-23 2022-23 (subject to re-start of works (4 years))	66	576.87 (12/12) (Completion cost)		576.87 (12/12) (Comple tion cost)	Nil	 Inadequate mobilization of man & machinery by Contractor. Delany in finalization of R&R Plan. Slow progress of works. Funds constraints with contractor. Contractor under CDR.
12	Uhl-III (3x33.33 = 100 MW) BVPCL	Himachal Pradesh	1 2 3	33.33 33.33 33.33	2006-07 2006-07 2006-07 (Mar'07)		2019-20 2019-20 2019-20 (Jul '19)	148	431.56 (09/02)		1281.52 (12/12)	849.96	 Delay in transfer of forest land. Delay in acquisition of private land Delay in transfer of quarry sites. Delay in award of works. Contract for construction of HRT rescinded twice i.e. during April, 2008 & July, 2010 due to slow progress and non-performance by the contractor. Poor geology in HRT.
13	Sawra Kuddu (3x37 =111MW) HPPCL,	Himachal Pradesh	1 2 3	37 37 37	2011-12 2011-12 2011-12 (Jan'12)		2019-20 2019-20 2019-20 (Sep,19)	92	558.53 (03/03)		1181.90 (06/09)	623.37	 Delay in MOEF clearance. Delay in award of Civil & E&M works. Poor geology in HRT. Slow progress of HRT Lining. Contractual issues. Contract for HRT package terminated on 9.1.14. Reawarded in Nov,2014 to M/s. HCC.
14	Shongtom Karcham (3x150 = 450 MW) HPPCL 16.08.2012	Himachal Pradesh	1 2 3	150 150 150	2016-17 2016-17 2016-17 (Mar'17)		2023-24 2023-24 2024-25 (Apr,24)	81 83 85	2807.83 (06/11)		2807.83 (06/11)	Nil	Shifting of Army Ammunition Depot.Local Issues.
15	Pallivasal 2x30 = 60 MW KSEB	Kerala	1 2	30 30	2010-11 2010-11 (Mar'11)		2021-22 2021-22 (Dec,21)		222.00 (2004)		550.00	328.00	 Slow progress of civil works. Delay in land acquisition. Change in alignment of Adit to HRT. Poor geology strata in HRT. Heavy Monsoon Works stopped by contractor since 28.1.15 due to

SI. No	Project Name/(I.C.)/ Executing Agency	State	Unit No.	Cap. (MW)	Org. Comm. Sched.	Rev. Comm. Sched.	Ant. Comm. Sched.	Time over run (month s)	Org. Cost (Rs. in Crores)	Rev. Cost (Rs. in Crores)	nt. Cost (Rs. in Crores)	Cost over run (Rs. in Crores)	Reasons for time and cost over run
1	2	3	4	5	6		7	8	9		10	11	12
													contractual issues. Contractor resumed remaining works in April, 2017except Intake and balance tunneling works of Phase I which is now not included in his scope of contract. Re-tendering of balance Intake works are in process.
16	Thottiyar (1x30+1x10)= 40MW KSEB	Kerala	1 2	30 10	2012-13 2012-13 (Apr'12)		2020-21 2020-21 (Dec '20)	104	136.79 (2007)		150.02 (2007)	13.23	 Land acquisition issue. The works of weir and approach channel stopped from 2010 to 2012 by local people. The work stopped by Court from 12.12.2012 to April-2013. Contractual issues. Financial crunch with contractor. Foreclosure of earlier contract in April,2017 and balance works re-awarded in January, 2018.
17	Shahpurkandi 3x33+3x33+1x8 =206 MW, Irrigation Deptt. &PSPCL	Punjab	1 2 3 4 5 6 7	33 33 33 33 33 33 8	2015-16 2015-16 2015-16 2015-16 2015-16 2015-16 2015-16		2021-22 2021-22 2021-22 2021-22 2021-22 2021-22 2021-22 (Nov., 21)	68	1835.50 (04/08) (Power Component)		1835.50 (04/08) (Power Compon ent)	Nil	➤ Works of Dam stopped since 29.08.2014 due to interstate dispute between states of J&K & Punjab on sharing of waters of river Ravi and Tariff.
18	Koyna Left Bank PSS 2x40 = 80 MW WRD, Maha	Maha rashtra	1 2	40 40	2014-15 2014-15 (Oct'14)		2022-23 \\((subject to \) re-start of works (4 years))		245.02 (1999)		1494.94 (2014)	1249.92	 Slow progress of works. Fund constraints due to increase in project cost. RCE under approval.
19	Vyasi 2x60=120 MW, UJVNL	Uttara khand	1 2	60 60	2014-15 2014-15 (Dec'14)		2019-20 2019-20 (Mar,20)	63	936.23 (02/10)		936.23 (02/10)	Nil	Delay in award of works.Local Issues.
20	Polavaram (12x80 = 960 MW) APGENCO / Irr. Deptt., A.P.	Andhra Pradesh	1 2 3 4 5 6 7 8	80 80 80 80 80 80 80	2017-18 2017-18 2017-18 2017-18 2017-18 2017-18 2017-18 2017-18		2021-22 2021-22 2021-22 2021-22 2021-22 2022-23 2022-23 2022-23 2022-23	48	4956.39 (2016-17 PL) (Power Component)		4956.39 (2016-17 PL) (Power Compone nt)	Nil	 ➤ Slow progress of works ➤ Funds constraints ➤ E&M works yet to be awarded

SI. No	Project Name/(I.C.)/ Executing Agency	State	Unit No.	Cap. (MW)	Org. Comm. Sched.	Rev. Comm. Sched.	Ant. Comm. Sched.	Time over run (month s)	Org. Cost (Rs. in Crores)	Rev. Cost (Rs. in Crores)	Latest/A nt. Cost (Rs. in Crores)	Cost over run (Rs. in Crores)	Reasons for time and cost over run
1	2	3	4	5	6		7	8	9		10	11	12
			9 10 11 12	80 80 80 80	2017-18 2017-18 2017-18 2017-18 (Mar'18)		2022-23 2022-23 2022-23 2022-23 (Mar,23)	} ₆₀					
21	Kundah Pumped storage Phase-I 1x125= 125 MW TANGEDCO	Tamil Nadu	1	125	2021-22	2022-23	2022-23	9	488.48 (2008)	989.80 (2015)		501.32	 Delay in Award of Civil & HM works. Civil & HM works have been taken up from 05/2018.
	PRIVATE SECTOR												
22	Tidong-I 2x50 =100 MW Statkraft India Pvt. Ltd.	Himachal Pradesh	1 2	50 50	2013-14 2013-14 (Dec'13)		2021-22 \\ 2021-22 \\ (Oct. 21)	94	543.15 (01/07)		1286.27 (01/17)	743.12	 Delay in NOC by Projects affected Panchayats. Suspension of works by Govt. for one year. Funds constraints with the developer
23	Tangnu Romai-I (2x22 = 44 MW) TRPGPL	Himachal Pradesh	1 2	22 22	2014-15 2014-15 (Jun'14)		2021-22 2021-22 (subject to re-start of works(4 years))	93	255.00 (01/07)		562.97 (01/17)	307.97	 Slow progress of civil works. Poor geology. Difficult area. Weather conditions & accessibility. Financial constraints with the developer.
24	Sorang (2x50 = 100 MW), HSPPL	Himachal Pradesh	1 2	50 50	2011-12 2011-12 (Nov'11)		2019-20 2019-20 - (Dec '19)	97	586.00 (04/2005)		Under revision	N.A.	 Poor geology. Poor weather conditions, difficult & poor accessibility. Penstock cracks / leakage during filling of Water conductor System in Nov '13. Rupture in surface penstock in Nov-15 during trial run. Funds constraints with developer.
25	Singoli Bhatwari (3x33 = 99 MW) L&T	Uttarakha nd	1 2 3	33 33 33	2012-13 2012-13 2012-13 (Dec'12)		2019-20 2019-20 2019-20 (Jun,19)	} 78	666.47 (2008)		1577	910.53	 Poor geology in HRT. Agitation by local people. Flash flood in June,2013.
26	Phata Byung (2x38 = 76 MW), LANCO	Uttara khand	1 2	38 38	2012-13 2012-13 (Jun'12)		2021-22 2021-22 (subject to re-start of works(3 years))	117	520.00 (2013-14)		1225.53	705.53	 Flash flood in June,2013. Poor geology in HRT.

SI. No	Project Name/(I.C.)/ Executing Agency	State	Unit No.	Cap. (MW)	Org. Comm. Sched.	Rev. Comm. Sched.	Ant. Comm. Sched.	Time over run (month s)	Org. Cost (Rs. in Crores)	Rev. Cost (Rs. in Crores)	Latest/A nt. Cost (Rs. in Crores)	Cost over run (Rs. in Crores)	Reasons for time and cost over run
1	2	3	4	5	6		7	8	9		10	11	12
27	Maheshwar (10x40 = 400 MW) SMHPCL	Madhya Pradesh	1 2 3 4 5 6 7 8 9	40 40 40 40 40 40 40 40 40	2001-02 2001-02 2001-02 2001-02 2001-02 2001-02 2001-02 2001-02 2001-02 (Mar'02)		2020-21 (subject to re-start of works(1-1/2 years)	228	1569.27 (96-97)		8121.00 (2016-17)	6551.73	 R&R issues Cash flow problem with developer PFC as lead lender have acquired majority equity i.e. 51% in the SMHPCL w.e.f. 1st June, 2016. Matter Subjudice.
28	Teesta Stage VI (4x125 = 500 MW) Lanco Energy Pvt. Ltd. # NHPC emerged as H1 bidder during NCLT bidding process.PIB note has been circulated by MoP.	Sikkim	1 2 3 4	125 125 125 125 125	2012-13 2012-13 2012-13 2012-13 (Jul'12)		2021-22 2021-22 2021-22 2021-22 (subject to re-start of works(3 years))	116	3283.08 (2008)		7542.00 (12/16)	4258.92	 Poor geology. Land acquisition. Contractual issues Funds constraints with developer
29	Rangit-IV HE Project (3X40 = 120 MW) JPCL	Sikkim	1 2 3	40 40 40	2011-12 2011-12 2011-12 (Jan'12)		2021-22 2021-22 2021-22 (subject to re-start of works(3-½/2 year)	122	726.17 (2011-12)		1692.60 (06/16)	966.43	 Slow progress of HRT & Surge Shaft works due to poor geology. Works hampered due to earthquake in September, 2011. Financial constraints with developer
30	Bhasmey (2x25.5 =51 MW) Gati Infrastructure	Sikkim	1 2	25.5 25.5	2012-13 2012-13 (Jun'12)		2021-22 2021-22 (subject to re-start of works(3 years))	117	408.50 (2012-13)		690.30	281.80	➤ Forest clearance ➤ Financial constraints with developer
31	Rongnichu (2x48 =96 MW) Madhya Bharat Pvt. Ltd.	Sikkim	1 2	48 48	2014-15 2014-15 (Jul'14)		2020-21 2020-21 (Sept,20)	} 74	491.32		1187	695.68	Land AcquisitionPoor geology.
32	Ratle (4x205+1x30) = 850 MW	J&K	1 2 3	205 205 205	2017-18 2017-18 2017-18		2023-24 2023-24 2023-24	72	5517.02 (03/12)		6257.00 (09/2013)	739.98	 Slow progress of works. Works suspended since 11.7.14 due to frequent local disturbance.

SI. No	Project Name/(I.C.)/ Executing Agency	State	Unit No.	Cap. (MW)	Org. Comm. Sched.	Rev. Comm. Sched.	Ant. Comm. Sched.	Time over run (month s)	Org. Cost (Rs. in Crores)	Rev. Cost (Rs. in Crores)	Latest/A nt. Cost (Rs. in Crores)	Cost over run (Rs. in Crores)	Reasons for time and cost over run
1	2	3	4	5	6		7	8	9		10	11	12
	Ratle HEP Pvt .Ltd.		4 5	205 30	2017-18 2017-18		2023-24 2023-24 (subject to re-start of works(5 years))						 Developer wants to surrender the Project to State Govt. Govt. of J&K, PDD have terminated PPA on 09.02.2017 and directed JKSPDC to take over the project. The parties namely, GVKRHEPPL and JKPDD have contested their respective claims and matter is now Sub-judice.
33	Gongri 2x72= 144 MW Dirang Energy (P)Ltd	Ar. Pradesh	1 2	72 72	2016-17 2016-17 (Oct'16)		2022-23 2022-23 (subject to re-start of works(3-½ years)	77	1436.27 (05/12)		1436.27 (05/12)	Nil	 Works awarded on 22.11.2011. However, consent to establish from State Pollution Control Board was issued on 19-5-14. Financial constraints with the developer. State Govt. terminated the agreement with developer for execution of project
34	Bajoli Holi 3x60= 180 MW M/s GMR Bajoli Holi	H.P.	1 2 3	60 60 60	2018-19 2018-19 2018-19 (May'18)		2019-20 2019-20 2019-20 (Sep.'19)	16	1696.93		2481.00	784.07	➤ Slow progress of works.
35	Rangit-II 2x33= 66 MW Sikkim Hydro Power Ltd.	Sikkim	1 2	33 33	2015-16 2015-16 (Apr'15)		2020-21 2020-21 (subject to re-start of works(2-1/2 years))	71	496.44		496.44	Nil	 Slow progress of works. Financial constraints with the developer.
36	Panan 4x75= 300 MW Himagiri Hydro Energy Pvt. Ltd.	Sikkim	1 2 3 4	75 75 75 75 75	2018-19 2018-19 2018-19 2018-19		2022-23 2022-23 2022-23 2022-23 (subject to re-start of works(4-1/2 years)	. 48	1833.05 (2009)		2516.00 (09/16)	682.95	 Clearance from NWLB received in December, 2015. Clearance from NGT obtained Applied for NoC from Govt. of Sikkim in NWLB angle